OFFICE OF PLANNING & BUDGET FY 2020-2021



1ES APPROPRIATED

This page has been intentionally left blank.



Statewide State General Fund Revenues and Expenditures at Appropriated

REVENUES:		
State General Fund Revenue Projection - (REC as of 07/30/2020) For Fiscal Year 2020-2021 Use of the Budget Stabilization Fund		\$9,160,400,000 \$90,062,911
TOTAL STATE GENERAL FUND REVENUES ESTIMATED		\$9,250,462,911
EXPENDITURES:		
General Operating Appropriations Ancillary Operating Appropriations Non-Appropriated Requirements Judicial Operating Appropriations Legislative Operating Appropriations Capital Outlay Appropriations	\$8,495,885,736 \$0 \$523,576,086 \$152,056,972 \$61,242,871 \$0	
TOTAL STATE GENERAL FUND EXPENDITURES		\$9,232,761,665
Revenues to Expenditures Excess/(Deficiency)		\$17,701,246
FUNDS BILL:		
Act 10 of 1ES - State Emergency Response Fund	\$3,001,000	
TOTAL FUNDS BILL:		\$3,001,000
Revenues to Expenditures Excess/(Deficiency)		\$14,700,246

COMPARISON: Fiscal Year 2019 - 2020 Budgeted To Fiscal Year 2020 - 2021 Appropriated Total Funding and Positions

(Exclusive of Double Counts) (Exclusive of Contingencies)

	As of 12/01/2019 Budgeted 2019 - 2020	Appropriated 2020 - 2021	Appropriated Over/(Under) <u>Budgeted</u>	Percent Of <u>Change</u>
STATE GENERAL FUND, DIRECT	\$9,812.2	\$9,232.8	(\$579.5)	-5.91%
STATE GENERAL FUND BY:				
FEES AND SELF-GENERATED REVENUES	\$3,044.3	\$3,185.4	\$141.1	4.63%
STATUTORY DEDICATIONS	\$4,548.3	\$5,741.9	\$1,193.7	26.24%
INTERIM EMERGENCY BOARD	\$.0	\$.0	\$.0	0.00%
TOTAL STATE FUNDS	\$17,404.8	\$18,160.1	\$755.3	4.34%
FEDERAL FUNDS	\$14,474.9	\$17,908.5	\$3,433.5	23.72%
GRAND TOTAL	\$31,879.7	\$36,068.6	\$4,188.8	13.14%
TOTAL AUTHORIZED POSITIONS	33,760	34,071	311	0.92%
TOTAL AUTHORIZED OTHER CHARGES POSITIONS	1,760	1,711	(49)	-2.78%
TOTAL NON-TO FTE POSITIONS	1,297	1,462	165	12.72%
TOTAL POSITIONS	36,817	37,244	427	1.16%

NOTE: POSITIONS ARE AUTHORIZED, NOT FILLED POSITIONS.

COMPARISON: Fiscal Year 2019 - 2020 Budgeted To Fiscal Year 2020 - 2021 Appropriated Total Funding and Positions

(Exclusive of Double Counts) (Exclusive of Contingencies)

	As of 12/01/2019 Budgeted <u>2019 - 2020</u>	Appropriated 2020 - 2021	Appropriated Over/(Under) <u>Budgeted</u>	Percent Of <u>Change</u>
Total Contingencies				
State General Fund Interagency Transfers Fees & Self-Generated Statutory Dedications Interim Emergency Board Federal Funds Total Contingencies	\$0 \$0 \$0 \$0 \$0 \$0 \$0	\$0 \$0 \$0 \$6,897,630 \$0 \$0 \$6,897,630	\$0 \$0 \$0 \$6,897,630 \$0 \$0 \$6,897,630	0.00% 0.00% 0.00% 0.00% 0.00% 0.00%
Contingent positions	0	0	0	0.00%
Total Double Counts				
Ancillary Self-Generated Legislative Ancillary Enterprise Fund Legislative Auditor Fees	\$1,603,930,379 \$350,000 \$15,035,513	\$1,628,164,955 \$350,000 \$15,215,559	\$24,234,576 \$0 \$180,046	1.51% 0.00% 1.20%
Indigent Parent Representation Fund Indigent Parent Representation Fund Louisiana Public Defender Fund	\$862,828 \$979,680 \$38,161,840	\$0 \$0 \$38,802,018	(\$862,828) (\$979,680) \$640,178	-100.00% -100.00% -1068%
DNA Testing Post-Conviction Relief for Indigents Fund Innocence Compensation Fund	\$50,000 \$865,179	\$50,000 \$590,000	\$0 (\$275,179)	0.00% -31.81%
State Emergency Response Fund State Emergency Response Fund Volunteer Firefighters Tuition Reimbursement Fund	\$100,000 \$1,000,000 \$250,000	\$0 \$0 \$0	(\$100,000) (\$1,000,000) (\$250,000)	-100.00% -100.00% -100.00%
Interagency Transfers Total Double Counts	\$1,647,117,535 \$3,308,702,954	\$2,388,638,682 \$4,071,811,214	\$741,521,147 \$763,108,260	45.02% 23.06%

Comparison of General Fund MOF at EOB Freeze to Appropriated

(Exclusive of Contingencies and Inclusive of Double Counts)

12/1/2019 Vs. **7/1/2020**

					Appropriated		Percentage (Change
Department Name:	EOB Freeze 12/1/2019	T.O.	Appropriated 7/1/2020	T.O.	Over/(Under) EOB Freeze	T.O.	Financial	T.O.
Executive	143,448,889	2,063	151,414,301	2,092	7,965,412	29	5.55%	1.41%
Veterans Affairs	6,580,688	842	12,109,919	842	5,529,231	0	84.02%	0.00%
Secretary of State	53,148,015	311	55,034,468	313	1,886,453	2	3.55%	0.64%
Attorney General	18,122,714	493	16,169,624	507	(1,953,090)	14	-10.78%	2.84%
Lieutenant Governor	1,092,973	7	1,102,663	7	9,690	0	0.89%	0.00%
State Treasurer	1,032,373	, 54	0	61	0,030	7	0.00%	12.96%
Public Service Commission	0	97	0	97	0	0	0.00%	0.00%
Agriculture & Forestry	18,787,387	568	18,432,561	573	(354,826)	5	-1.89%	0.88%
Commissioner of Insurance	0	222	0	222	(001,020)	0	0.00%	0.00%
Economic Development	21,703,683	113	34,355,579	113	12,651,896	0	58.29%	0.00%
Culture, Recreation & Tourism	32,780,756	564	33,252,305	564	471,549	0	1.44%	0.00%
Transportation & Development	0	4,260	8,367,500	4,260	8,367,500	0	100.00%	0.00%
Corrections Services	524,428,847	4,899	309,949,695	4,899	(214,479,152)	0	-40.90%	0.00%
Public Safety Services	123,583	2,628	2,100,000	2,628	1,976,417	0	1599.26%	0.00%
Youth Services	122,374,766	941	89,885,384	939	(32,489,382)	(2)	-26.55%	-0.21%
Health & Hospitals	2,485,861,578	6,101	2,362,832,462	6,458	(123,029,116)	357	-4.95%	5.85%
Children & Family Services	208,169,246	3,491	211,525,892	3,561	3,356,646	70	1.61%	2.01%
Natural Resources	7,962,984	311	8,050,003	311	87,019	0	1.09%	0.00%
Revenue	0	712	0	720	0	8	0.00%	1.12%
Environmental Quality	0	706	0	710	0	4	0.00%	0.57%
Workforce Commission	8,595,933	919	10,645,933	910	2,050,000	(9)	23.85%	-0.98%
Wildlife & Fisheries	0	783	0	783	0	0	0.00%	0.00%
Civil Service	5,609,518	172	5,825,958	176	216,440	4	3.86%	2.33%
Retirement Systems	0	0	0	0	0	0	0.00%	0.00%
Higher Education	1,062,048,947	0	968,474,133	0	(93,574,814)	0	-8.81%	0.00%
Other Education	47,527,508	771	47,720,367	560	192,859	(211)	0.41%	-27.37%
Dept. of Education	3,719,235,313	546	3,725,737,125	576	6,501,812	30	0.17%	5.49%
Health Care Services Division	23,981,083	0	24,766,943	0	785,860	0	3.28%	0.00%
Other Requirements	546,758,271	0	398,132,921	0	(148,625,350)	0	-27.18%	0.00%
General App. Bill	\$9,058,342,682	32,574	\$8,495,885,736	32,882	(\$562,456,946)	308	-6.21%	0.95%

Comparison of General Fund MOF at EOB Freeze to Appropriated

(Exclusive of Contingencies and Inclusive of Double Counts) 7/1/2020

12/1/2019

Capital Outlay

Other App. Bills & Requirements

\$753,899,062

Vs.

0

1,186

					Appropriated		Percentage (Change
Department Name:	EOB Freeze 12/1/2019	T.O.	Appropriated 7/1/2020	T.O.	Over/(Under) EOB Freeze	T.O.	Financial	T.O.
Department Name.	12/1/2013	1.0.	17172020	1.0.	LOD I ICCZC	1.0.	i illaliciai	1.0.
Ancillary	0	1,186	0	1,189	0	3	0.00%	0.25%
Non-Appropriated	539,966,015	0	523,576,086	0	(16,389,929)	0	-3.04%	0.00%
Judicial App. Bill	151,460,091	0	152,056,972	0	596,881	0	0.39%	0.00%
Leg. App. Bill	62,472,956	0	61,242,871	0	(1,230,085)	0	-1.97%	0.00%
Special Acts	0	0	0	0	0	0	0.00%	0.00%

1,189

0.00%

-2.26%

0.00%

0.25%

(\$17,023,133)

Total State Requirements	\$9,812,241,744	33,760	\$9,232,761,665	34,071	(\$579,480,079)	311	-5.91%	0.92%

\$736,875,929

Comparison of Total MOF at EOB Freeze to Appropriated

(Exclusive of Contingencies and Inclusive of Double Counts)

12/1/2019 Vs. **7/1/2020**

					Appropriated		Percentage (Change
	EOB Freeze		Appropriated		Over/(Under)			
Department Name:	12/1/2019	T.O.	7/1/2020	T.O.	EOB Freeze	T.O.	Financial	T.O.
Executive	2,197,689,068	2,063	3,143,541,597	2,092	945,852,529	29	43.04%	1.41%
Veterans Affairs	73,375,519	842	80,355,528	842	6,980,009	0	9.51%	0.00%
Secretary of State	93,853,749	311	99,294,734	313	5,440,985	2	5.80%	0.64%
Attorney General	81,290,342	493	77,927,985	507	(3,362,357)	14	-4.14%	2.84%
Lieutenant Governor	7,263,328	7	8,120,958	7	857,630	0	11.81%	0.00%
State Treasurer	11,730,895	54	27,519,939	61	15,789,044	7	134.59%	12.96%
Public Service Commission	9,722,536	97	10,242,843	97	520,307	0	5.35%	0.00%
Agriculture & Forestry	73,673,213	568	73,576,706	573	(96,507)	5	-0.13%	0.88%
Commissioner of Insurance	32,829,836	222	33,422,842	222	593,006	0	1.81%	0.00%
Economic Development	48,541,329	113	41,925,149	113	(6,616,180)	0	-13.63%	0.00%
Culture, Recreation & Tourism	93,576,877	564	93,866,108	564	289,231	0	0.31%	0.00%
Transportation & Development	640,185,294	4,260	641,020,554	4,260	835,260	0	0.13%	0.00%
Corrections Services	591,574,741	4,899	577,272,653	4,899	(14,302,088)	0	-2.42%	0.00%
Public Safety Services	477,489,114	2,628	491,751,045	2,628	14,261,931	0	2.99%	0.00%
Youth Services	142,207,610	941	145,641,426	939	3,433,816	(2)	2.41%	-0.21%
Health & Hospitals	14,963,557,431	6,101	17,678,852,267	6,458	2,715,294,836	357	18.15%	5.85%
Children & Family Services	698,522,392	3,491	755,123,655	3,561	56,601,263	70	8.10%	2.01%
Natural Resources	60,468,013	311	65,659,157	311	5,191,144	0	8.58%	0.00%
Revenue	108,466,604	712	112,854,331	720	4,387,727	8	4.05%	1.12%
Environmental Quality	140,360,196	706	137,264,630	710	(3,095,566)	4	-2.21%	0.57%
Workforce Commission	288,082,392	919	287,219,844	910	(862,548)	(9)	-0.30%	-0.98%
Wildlife & Fisheries	156,062,067	783	158,462,463	783	2,400,396	0	1.54%	0.00%
Civil Service	21,658,774	172	22,830,094	176	1,171,320	4	5.41%	2.33%
Retirement Systems	0	0	0	0	0	0	0.00%	0.00%
Higher Education	2,853,738,748	0	2,788,445,137	0	(65,293,611)	0	-2.29%	0.00%
Other Education	104,112,075	771	85,329,917	560	(18,782,158)	(211)	-18.04%	-27.37%
Dept. of Education	5,490,617,390	546	5,937,863,774	576	447,246,384	30	8.15%	5.49%
Health Care Services Division	62,118,880	0	63,479,784	0	1,360,904	0	2.19%	0.00%
Other Requirements	879,921,770	0	1,111,078,603	0	231,156,833	0	26.27%	0.00%
General App. Bill	\$30,402,690,183	32,574	\$34,749,943,723	32,882	\$4,347,253,540	308	14.30%	0.95%

Comparison of Total MOF at EOB Freeze to Appropriated

(Exclusive of Contingencies and Inclusive of Double Counts)

12/1/2019 Vs. 7/1/2	UZU
-----------------------------------	-----

					Appropriated		Percentage C	Change
	EOB Freeze		Appropriated		Over/(Under)			
Department Name:	12/1/2019	T.O.	7/1/2020	T.O.	EOB Freeze	T.O.	Financial	T.O.
Ancillary	2,351,269,821	1,186	2,426,315,093	1,189	75,045,272	3	3.19%	0.25%
Non-Appropriated	621,238,015	0	591,551,086	0	(29,686,929)	0	-4.78%	0.00%
Judicial App. Bill	171,093,866	0	175,690,747	0	4,596,881	0	2.69%	0.00%
Leg. App. Bill	95,997,999	0	100,539,415	0	4,541,416	0	4.73%	0.00%
Special Acts	0	0	0	0	0	0	0.00%	0.00%
Capital Outlay	1,546,150,060	0	2,096,348,257	0	550,198,197	0	35.59%	0.00%
Other App. Bills & Requirements	\$4,785,749,761	1,186	\$5,390,444,598	1,189	\$604,694,837	3	12.64%	0.25%
Total State Requirements	\$35,188,439,944	33,760	\$40,140,388,321	34,071	\$4,951,948,377	311	14.07%	0.92%

This page has been intentionally left blank.



EXPLANATION OF FUNCTIONAL AREAS

(List of examples)

Business and Infrastructure includes: Economic Development; Culture, Recreation and Tourism; Louisiana Tax Commission; Louisiana Stadium and Exposition District; Louisiana State Racing Commission; Office of Financial Institutions; Public Service Commission; Louisiana Workforce Commission; Commissioner of Insurance; Transportation and Development; Capital Outlay; Sales Tax Dedications; Parish Transportation; and Clean Water State Revolving Fund.

Education includes: Department of Education; Higher Education; Special Schools and Commissions; and Higher Education Debt Service.

Environment and Natural Resources includes: Office of Coastal Protection and Restoration; Environmental Quality; Natural Resources; Wildlife and Fisheries; Agriculture and Forestry; and Agriculture and Forestry - Pass Through Funds.

General Government includes: Executive Office; Office of Indian Affairs; Office of the Inspector General; Division of Administration; DOA Debt Service and Maintenance; Ethics Administration; Division of Administrative Law; Public Defender Board; Board of Tax Appeals; Secretary of State; Lieutenant Governor; State Treasurer; Unclaimed Property Leverage Fund Debt Service; Department of Revenue; Civil Service (except agencies listed in Public Safety); Retirement Systems; Interim Emergency Board; Video Draw Poker – Local Government Aid; Office of Group Benefits; Office of Risk Management; Administrative Services; Louisiana Property Assistance; Federal Property Assistance; Office of Technology Services, Office of Aircraft Services; Governor's Conferences and Interstate Compacts; Prepaid Wireless Tele 911 Service; State Aid to Local Government Entities; Non-Appropriated Requirements; Judicial Expense; Legislative Expense; Judgments; and Special Acts.

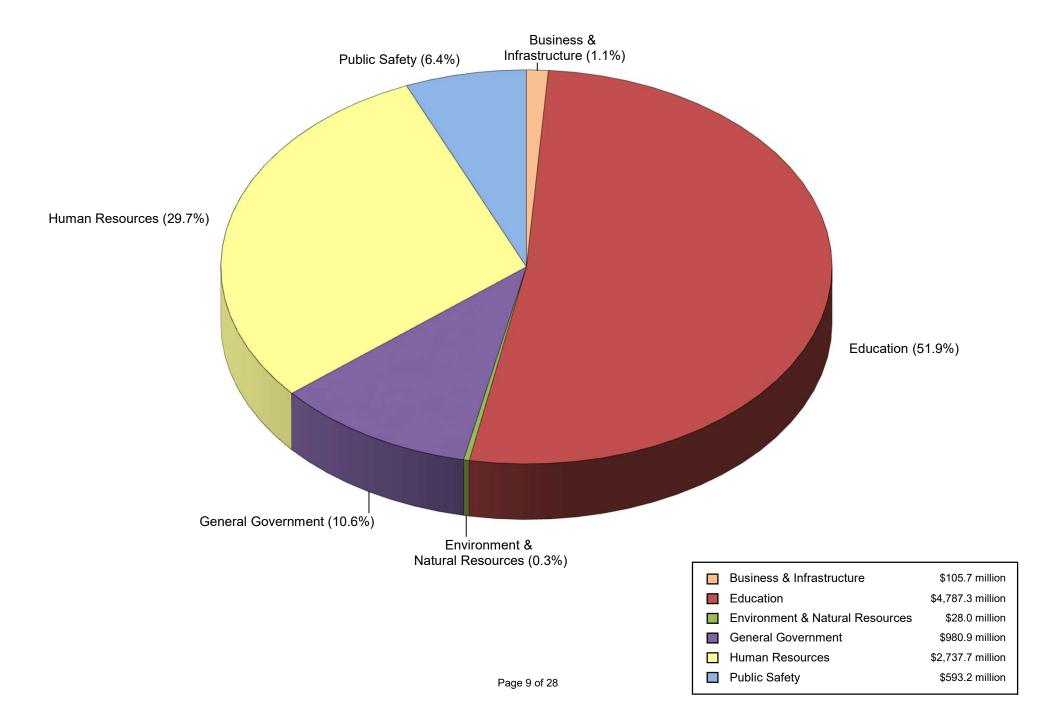
Human Resources includes: Louisiana Department of Health; Children and Family Services; Louisiana State University Health Science Center; Health Care Services Division; Mental Health Advocacy Service; Veterans' Affairs; and Drinking Water Revolving Loan Fund.

Public Safety includes: Corrections Services; Local Housing of State Adult Offenders; Youth Services; Local Housing of State Juvenile Offenders; Corrections Debt Service; Prison Enterprises; Public Safety Services; Governor's Office of Homeland Security and Emergency Preparedness; Military Affairs; Office of the Attorney General; District Attorneys & Assistant District Attorneys; Supplemental Pay to Law Enforcement Personnel; Louisiana Commission on Law Enforcement; Municipal Fire and Police Civil Service; State Police Commission; Two Percent Fire Insurance Fund; and Emergency Medical Services – Parishes & Municipalities.

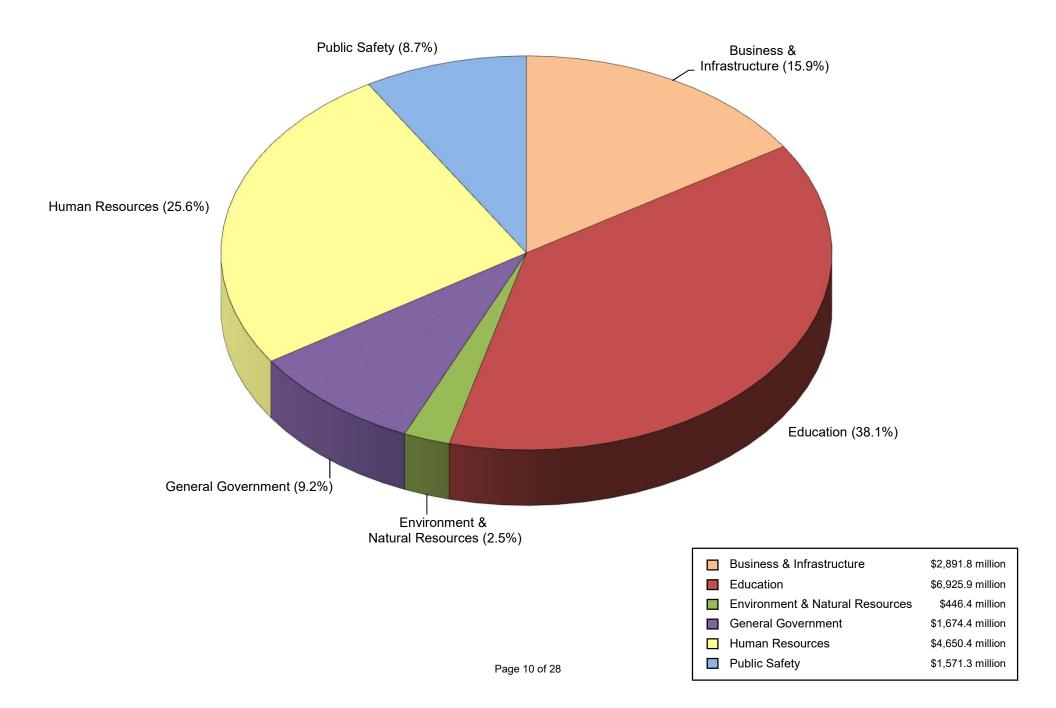
Note: Some departments and agencies encompass programs and activities that could be assigned to more than one functional area. Therefore, some of the assignments above do not follow strict budget schedule groupings but instead reflect primary mission or purpose of a department or agency.

FY 2020 - 2021 Appropriated State General Fund Expenditures by Functional Area State General Fund only

(Totals \$9.23 billion)

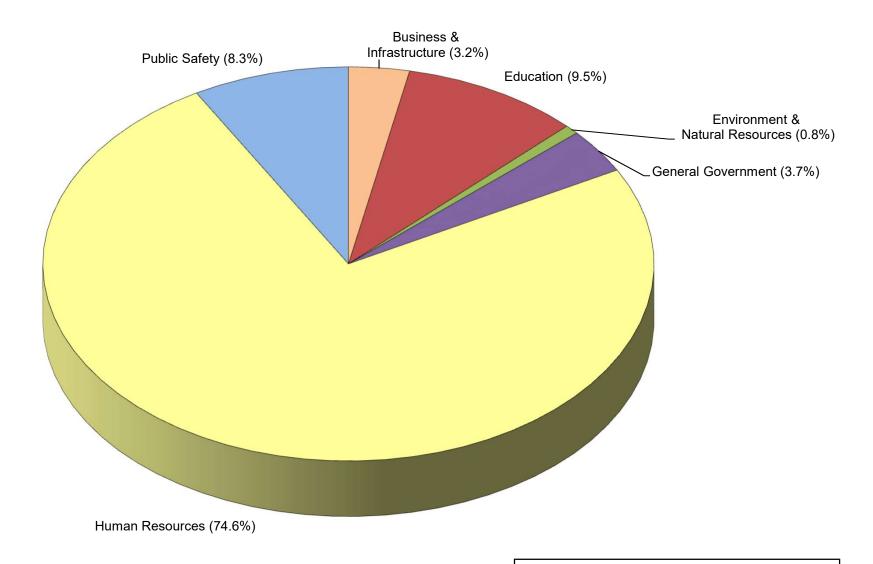


FY 2020 - 2021 Appropriated State Funded Expenditures by Functional Area State General Fund, Fees and Self-Generated Revenues, Statutory Dedications (Totals \$18.16 billion)



FY 2020 - 2021 Appropriated Federal Funded Expenditures by Functional Area Federal Funds only

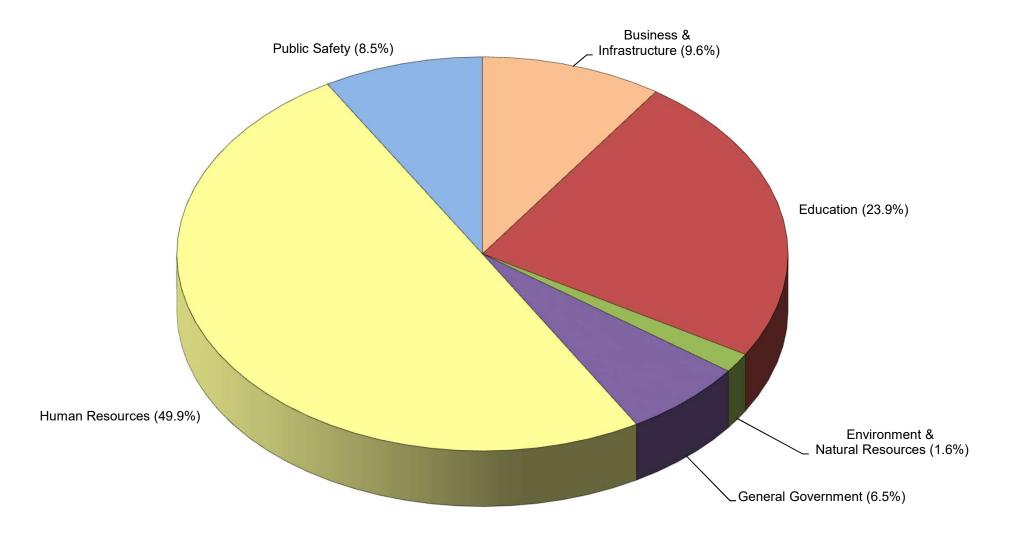
(Totals \$17.91 billion)



lion
lion

FY 2020 - 2021 Appropriated Total Expenditures by Functional Area All Means of Finance (Excluding Double-Counts)

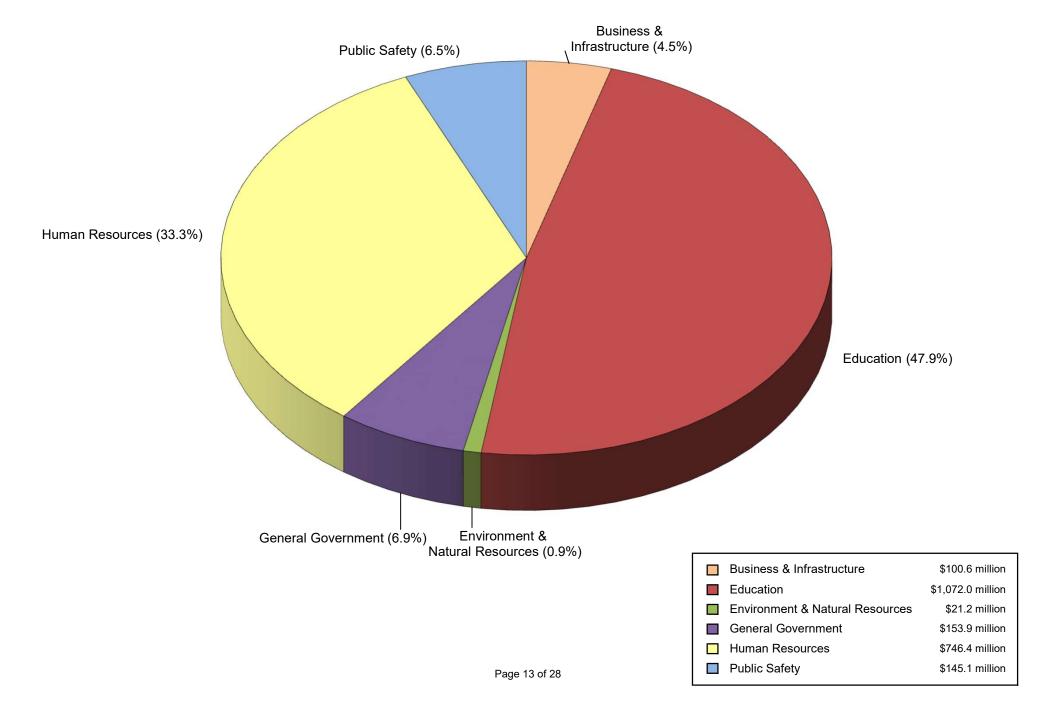
(Totals \$36.07 billion)



Business & Infrastructure	\$3,467.6 million
Education	\$8,620.8 million
Environment & Natural Resources	\$582.0 million
General Government	\$2,331.3 million
Human Resources	\$18,010.5 million
Public Safety	\$3,056.3 million

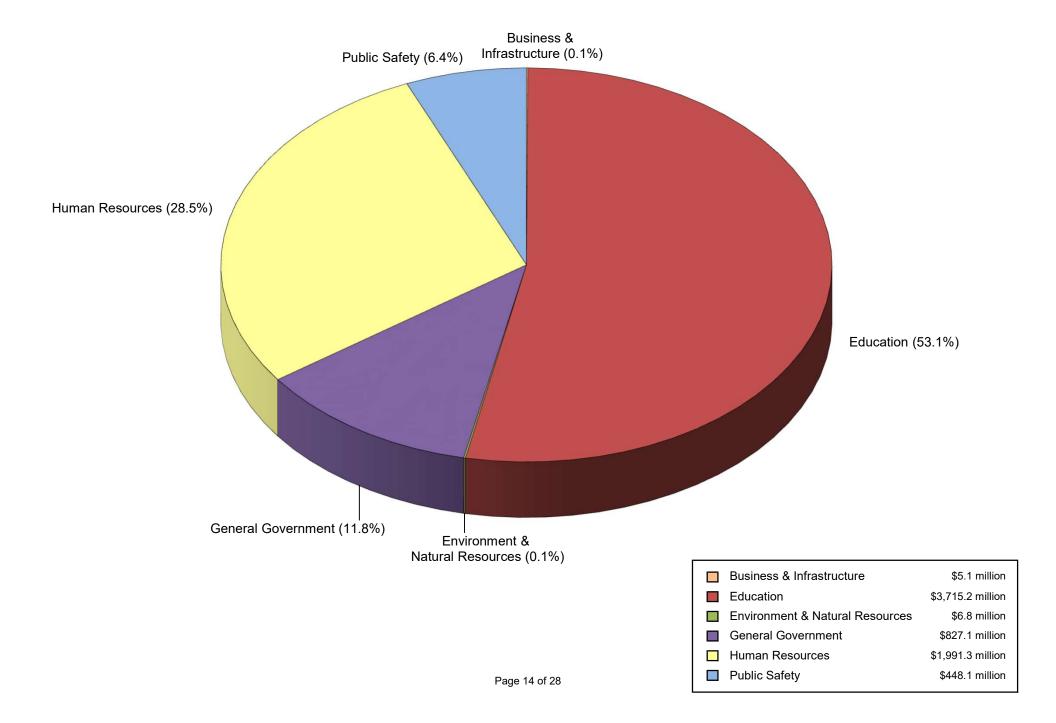
FY 2020 - 2021 Appropriated Discretionary State General Fund Expenditures by Functional Area State General Fund only





FY 2020 - 2021 Appropriated Non-Discretionary State General Fund Expenditures by Functional Area State General Fund only

(Totals \$6.99 billion)



9/30/2020 11:31 PM

DISCRETIONARY AND NON-DISCRETIONARY EXPENDITURES APPROPRIATED FOR FISCAL YEAR 2020 - 2021

(INCLUSIVE OF DOUBLE COUNTED EXPENDITURES)

FEDERAL | TOTAL | T.O. | DESCRIPTION

\$2,239,073,796	\$1,877,884,324	\$4,594,405,227	\$4,850,053,014	\$13,336,836,488	\$26,898,252,849	25,845	TOTAL DISCRETIONARY
\$4,240,752,170	\$0	\$3,044,947	\$473,647,547	\$0	\$4,717,444,664	30	Total Funding Level Required by the Constitution
\$12,677,642	\$173,580	\$0	\$590,000	\$0	\$13,441,222	74	Total Funding Level Due to Court Order
\$411,758,358	\$57,792,501	\$192,719	\$817,656	\$700,526,753	\$1,171,087,987	1,125	Total Funding Level in Avoidance of Court Order
\$121,699,661	\$71,172,304	\$30,810,073	\$18,184,232	\$10,386,716	\$252,252,986	0	Total Funding Level Needed to Pay Appropriated Debt Service
\$1,439,415,916	\$11,778,788	\$76,375,749	\$355,264,586	\$3,545,352,455	\$5,428,187,494	594	Total Funding Level Due to Federal Mandate
\$96,748,459	\$124,024,203	\$25,691,787	\$15,542,732	\$30,558,040	\$292,565,221	83	Total Funding Level Needed for Statutory Obligations
\$228,642,393	\$18,892,850	\$23,525,043	\$20,512,426	\$0	\$291,572,712	0	Total Funding Level Subject to Legislative Discretion
\$441,993,270	\$226,920,133	\$75,094,610	\$46,775,212	\$284,799,962	\$1,075,583,187	6,320	Total Funding Level Needed for Unavoidable Obligations
\$6,993,687,869	\$510,754,358	\$234,734,928	\$931,334,391	\$4,571,623,926	\$13,242,135,472	8,226	TOTAL NON-DISCRETIONARY
	•	•	•	•			
\$9,232,761,665	\$2,388,638,682	\$4,829,140,155	\$5,781,387,405	\$17,908,460,414	\$40,140,388,321	34,071	GRAND TOTAL OF DISCRETIONARY/NON-DISCRETIONARY

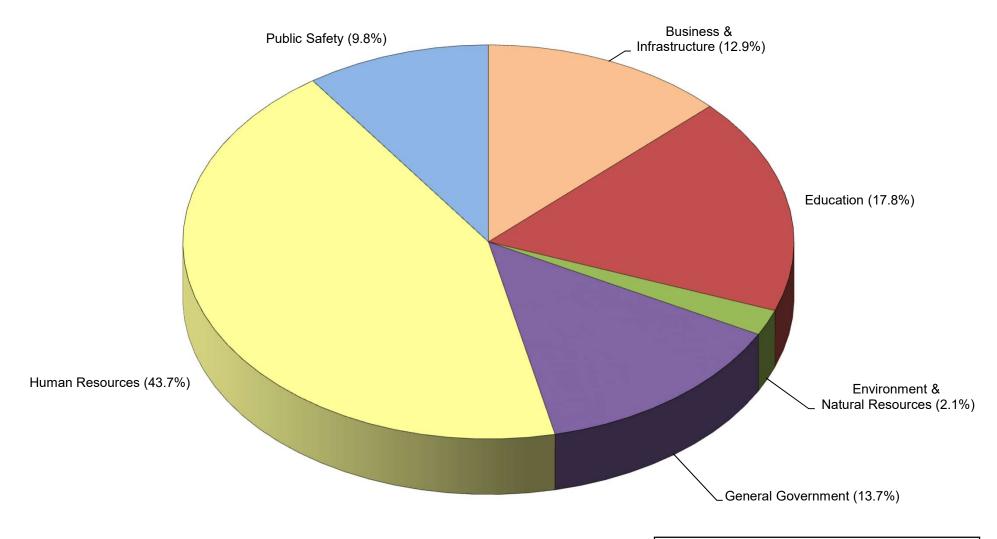
GEN. FUND

I.A.T.

SELF-GEN.

STAT. DED.

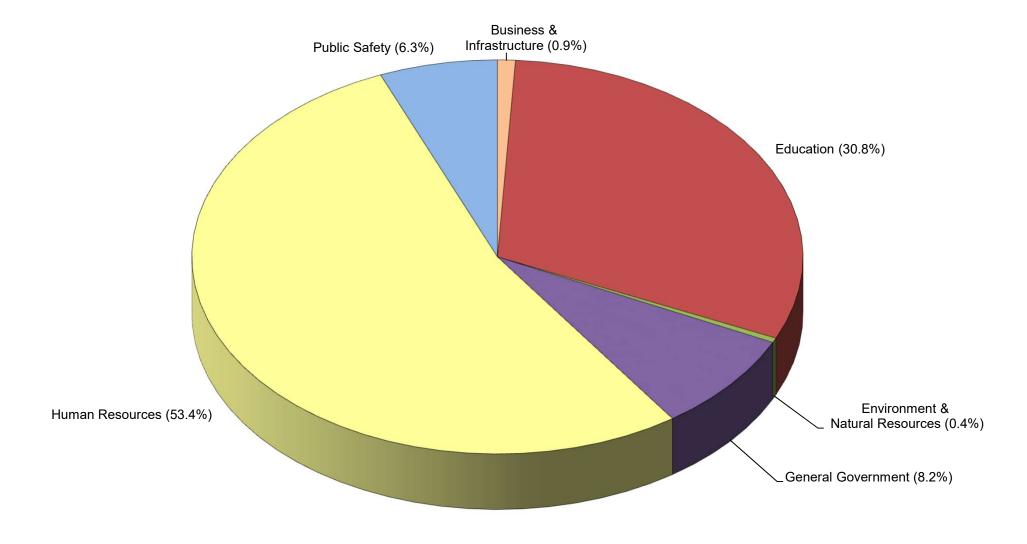
FY 2020 - 2021 Appropriated Discretionary Expenditures by Functional Area All Means of Finance (Totals \$26.9 billion)



Business & Infrastructure	\$3,473.6 million
Education	\$4,775.5 million
Environment & Natural Resources	\$566.9 million
General Government	\$3,692.3 million
Human Resources	\$11,765.7 million
Public Safety	\$2,624.2 million

FY 2020 - 2021 Appropriated Non-Discretionary Expenditures by Functional Area All Means of Finance

(Totals \$13.24 billion)



Business & Infrastructure	\$124.9 million
Education	\$4,081.5 million
Environment & Natural Resources	\$50.3 million
General Government	\$1,079.8 million
Human Resources	\$7,077.2 million
■ Public Safety	\$828.4 million

Non-Discretionary TOTAL by MOF @ FY21 Appropriated

DEPT. NAME	General Fund	IAT	Fees & Self-gen.	Statutory Dedication	Federal Funds	Total
Executive	\$15,381,746	\$294,331	\$24,502,536	\$10,012,303	\$1,594,894	\$51,785,810
Veterans	\$603,112	\$0	\$275,253	\$0	\$275,254	\$1,153,619
State	\$29,941,994	\$0	\$3,789,936	\$0	\$0	\$33,731,930
Justice	\$1,905,906	\$1,596,329	\$104,655	\$1,076,224	\$179,874	\$4,862,988
Lt. Governor	\$300,504	\$0	\$0	\$0	\$0	\$300,504
Treasury	\$0	\$0	\$637,526	\$0	\$0	\$637,526
Public Service	\$0	\$0	\$0	\$1,591,609	\$0	\$1,591,609
Agriculture & Forestry	\$5,975,648	\$0	\$0	\$0	\$0	\$5,975,648
Insurance	\$0	\$0	\$2,024,649	\$0	\$0	\$2,024,649
Economic Development	\$1,344,778	\$0	\$0	\$0	\$0	\$1,344,778
Culture, Rec. & Tourism	\$3,561,894	\$0	\$239,899	\$13,673	\$32,145	\$3,847,611
Trans. & Development	\$0	\$0	\$0	\$33,859,424	\$0	\$33,859,424
Corrections	\$228,711,853	\$192,862,728	\$25,746,437	\$960,000	\$0	\$448,281,018
Public Safety	\$0	\$0	\$16,419,118	\$1,049,516	\$0	\$17,468,634
Youth Services	\$4,614,674	\$0	\$0	\$0	\$0	\$4,614,674
Health & Hospitals	\$1,898,899,800	\$93,689,435	\$67,712,861	\$356,082,242	\$4,272,664,690	\$6,689,049,028
Social Services	\$60,403,643	\$4,235,224	\$15,367,309	\$0	\$273,330,186	\$353,336,362
Natural Resources	\$841,577	\$1,099,289	\$0	\$1,567,872	\$529,071	\$4,037,809
Revenue	\$0	\$0	\$7,666,694	\$0	\$0	\$7,666,694
Environmental Quality	\$0	\$0	\$18,663,746	\$0	\$13,920,678	\$32,584,424
Labor	\$0	\$0	\$0	\$1,506,721	\$8,867,795	\$10,374,516
Wildlife & Fisheries	\$0	\$0	\$0	\$7,338,477	\$0	\$7,338,477
Civil Service	\$387,819	\$1,082,547	\$2,613,265	\$0	\$0	\$4,083,631
Retirement Systems	\$0	\$0	\$0	\$0	\$0	\$0
Higher Education	\$79,080,295	\$0	\$0	\$0	\$0	\$79,080,295
Other Education	\$2,482,034	\$208,638	\$87,934	\$23,966,408	\$0	\$26,745,014
Dept. of Education	\$3,588,330,162	\$6,546,564	\$234,340	\$334,972,496	\$229,339	\$3,930,312,901
Health Care Services Div.	\$21,592,813	\$2,064,902	\$0	\$0	\$0	\$23,657,715
Other Requirements	\$312,451,688	\$156,888,554	\$14,188,425	\$66,850,000	\$0	\$550,378,667
Ancillary	\$0	\$31,292,967	\$10,935,302	\$2,000,000	\$0	\$44,228,269
Non-Appropriated	\$523,576,086	\$0	\$0	\$67,975,000	\$0	\$591,551,086
Judicial App. Bill	\$152,056,972	\$13,392,850	\$0	\$10,240,925	\$0	\$175,690,747
Leg. App. Bill	\$61,242,871	\$5,500,000	\$23,525,043	\$10,271,501	\$0	\$100,539,415
Special Acts	\$0	\$0	\$0	\$0	\$0	\$0
Capital Outlay	\$0	\$0	\$0	\$0	\$0	\$0
Total State	\$6,993,687,869	\$510,754,358	\$234,734,928	\$931,334,391	\$4,571,623,926	\$13,242,135,472

This page has been intentionally left blank.



Appropriated											
				AUTHORIZED	POSITIONS	IN THE TABL	E OF ORGAN	IZATION (TO)			Non-TO
	E.O.B.	Vacancies	Total	Total	Total	Total	Total New	Authorized	Recommended	Authorized	FTE
DEPARTMENT NAME	Budget	Existing	Vacancies	Filled	Positions	Positions	Positions	Positions	Over/(Under)	O.C. Positions	Positions
	12/01/2019	6/29/2020	Eliminated	Eliminated	Eliminated	Transferred	Added	Recommended	E.O.B.	Recommended	Recommended
Executive	2,063	182	0	0	0	9	20	2,092	29	274	89
Veterans Affairs	842	100	(2)	0	(2)	0	2	842	0	0	1
State	311	100	0	0	0	0	2	313	2	0	0
Justice	493	27	0	0	0	0	14	507	14	1	46
Lt. Governor	7	1	0	0	0	0	0	7	0	8	0
Treasury	54	5	0	0	0	0	7	61	7	0	5
Public Service	97	18	0	0	0	0	0	97	0	0	1
Agriculture & Forestry	568	22	0	0	0	0	5	573	5	2	42
Insurance	222	6	0	0	0	0	0	222	0	0	3
Economic Development	113	9	0	0	0	0	0	113	0	0	0
Culture, Rec. & Tourism	564	46	0	0	0	0	0	564	0	21	105
Transportation & Develop.	4,260	142	0	0	0	0	0	4,260	0	0	0
Corrections	4,899	385	0	0	0	0	0	4,899	0	0	23
Public Safety	2,628	188	0	0	0	0	0	2,628	0	0	55
Youth Development Svcs.	941	168	(2)	0	(2)	0	0	939	(2)	6	25
Health & Hospitals	6,101	517	(5)	0	(5)	198	164	6,458	357	1,341	468
Children & Family Services	3,491	175	0	0	0	0	70	3,561	70	0	235
Natural Resources	311	26	0	0	0	0	0	311	0	0	2
Revenue	712	54	0	0	0	0	8	720	8	15	6
Environmental Quality	706	21	0	0	0	0	4	710	4	0	0
Workforce Commission	919	122	(9)	0	(9)	0	0	910	(9)	0	141
Wildlife & Fisheries	783	56	0	0	0	0	0	783	0	3	123
Civil Service	172	6	0	0	0	0	4	176	4	0	2
Retirement	0	0	0	0	0	0	0	0	0	0	0
Higher Education	0	0	0	0	0	0	0	0	0	0	0
Other Education	771	61	0	0	0	(214)	3	560	(211)	29	16
Dept. of Education	546	51	(5)	0	(5)	14	21	576	30	2	55
Health Care Services Div.	0	0	0	0	0	0	0	0	0	0	0
Other Requirements	0	0	0	0	0	0	0	0	0	0	0
GENERAL APP. BILL	32,574	2,398	(23)	0	(23)	7	324	32,882	308	1,702	1,443
Ancillary	1,186	70	0	0	0	(7)	10	•	300	9	1,443
Non-Appropriated	0	0	0	0	0	0	0		0	0	0
Judicial App. Bill	0	0	0	0	0	0	0	0	0	0	0
Legislative App. Bill	0	0	0	0	0	0	0		0	0	0
Special Acts	0	0	0	0	0	0	0		0	0	0
Capital Outlay	0	0	0	0	0	0	0		0	0	0
Capital Gallay	<u> </u>			 				<u> </u>			
TOTAL STATE	33,760	2,468	(23)	0	(23)	0	334	34,071	311	1,711	1,462

	IOIAL			_
	EOBBASE Freeze 12/1/2019	Appropriated FY 2020-2021	Appropriated Over/(Under) EOB	Percentage Over/(Under) EOB
01				
EXECUTIVE DEPARTMENT				
STATE GENERAL FUND (Direct) STATE GENERAL FUND BY:	\$143,448,889	\$151,414,301	\$7,965,412	5.55%
Interagency Transfers	78,299,049	74,884,845	(\$3,414,204)	-4.36%
Fees & Self-gen. Revenues	140,476,909	141,339,366	\$862,457	0.61%
Statutory Dedications	174,940,155	612,944,321	\$438,004,166	250.37%
Interim Emergency Board	0	0	\$0	0.00%
FEDERAL FUNDS	1,660,524,066	2,162,958,764	\$502,434,698	30.26%
TOTAL MEANS OF FINANCING	\$2,197,689,068	\$3,143,541,597	\$945,852,529	43.04%
TOTAL POSITIONS	2,461	2,455	(6)	-0.24%
03				
VETERANS AFFAIRS				
STATE GENERAL FUND (Direct)	\$6,580,688	\$12,109,919	\$5,529,231	84.02%
STATE GENERAL FUND BY:				
Interagency Transfers	2,211,412	2,448,947	\$237,535	10.74%
Fees & Self-gen. Revenues	15,195,112	14,629,277	(\$565,835)	-3.72%
Statutory Dedications	115,528	115,528	\$0	0.00%
Interim Emergency Board	0	0	\$0	0.00%
FEDERAL FUNDS	49,272,779	51,051,857	\$1,779,078	3.61%
TOTAL MEANS OF FINANCING	\$73,375,519	\$80,355,528	\$6,980,009	9.51%
TOTAL POSITIONS	842	843	<u> </u>	0.12%
04				
DEPARTMENT OF STATE	\$50.440.045	#55.004.400	# 4 000 450	0.550/
STATE GENERAL FUND DY	\$53,148,015	\$55,034,468	\$1,886,453	3.55%
STATE GENERAL FUND BY:	4.40.000	077 500	Ф Г О 4 ГОО	070 700/
Interagency Transfers	143,000	677,500	\$534,500	373.78%
Fees & Self-gen. Revenues	29,398,248	29,633,067	\$234,819	0.80%
Statutory Dedications	11,164,486	13,949,699	\$2,785,213	24.95%
Interim Emergency Board	0	0	\$0	0.00%
FEDERAL FUNDS	<u> </u>	<u>0</u>	\$0 \$5 440 095	0.00% 5.80 %
TOTAL MEANS OF FINANCING TOTAL POSITIONS	<u>\$93,853,749</u> 311	\$99,294,734 313	\$5,440,985	0.64%
04		313		0.04 /0
DEPARTMENT OF JUSTICE				
STATE GENERAL FUND (Direct)	\$18,122,714	\$16,169,624	(\$1,953,090)	-10.78%
STATE GENERAL FUND BY:	Ψ10,122,714	\$10,109,024	(ψ1,955,090)	-10.7076
Interagency Transfers	24,286,841	24,506,795	\$219,954	0.91%
Fees & Self-gen. Revenues	7,026,950	7,937,110	\$910,160	12.95%
Statutory Dedications	24,000,834	20,853,710	(\$3,147,124)	-13.11%
Interim Emergency Board	24,000,004	0	\$0	0.00%
FEDERAL FUNDS	7,853,003	8,460,746	\$607,743	7.74%
TOTAL MEANS OF FINANCING	\$81,290,342	\$77,927,985	(\$3,362,357)	-4.14%
TOTAL POSITIONS	401,200,012 540	554	14	2.59%
04			• • • • • • • • • • • • • • • • • • • •	
LIEUTENANT GOVERNOR				
STATE GENERAL FUND (Direct)	\$1,092,973	\$1,102,663	\$9,690	0.89%
STATE GENERAL FUND BY:	+ ,== ,==	* , - ,	+ - ,	
Interagency Transfers	672,296	1,095,750	\$423,454	62.99%
Fees & Self-gen. Revenues	10,000	10,000	\$0	0.00%
Statutory Dedications	0	0	\$0	0.00%
Interim Emergency Board	0	0	\$0	0.00%
FEDERAL FUNDS	5,488,059	5,912,545	\$424,486	7.73%
TOTAL MEANS OF FINANCING	\$7,263,328	\$8,120,958	\$857,630	11.81%
TOTAL POSITIONS	15	15	0	0.00%

	TOTAL			
	EOBBASE Freeze 12/1/2019	Appropriated FY 2020-2021	Appropriated Over/(Under) EOB	Percentage Over/(Under) EOB
04	12172010	1 1 2020 2021	202	
DEPARTMENT OF THE TREASURY				
STATE GENERAL FUND (Direct)	\$0	\$0	\$0	0.00%
STATE GENERAL FUND BY:				
Interagency Transfers	1,686,944	1,686,944	\$0	0.00%
Fees & Self-gen. Revenues	9,232,496	10,021,540	\$789,044	8.55%
Statutory Dedications	811,455	15,811,455	\$15,000,000	1848.53%
Interim Emergency Board	0	0	\$0	0.00%
FEDERAL FUNDS	0	0	\$0	0.00%
TOTAL MEANS OF FINANCING	\$11,730,895	\$27,519,939	\$15,789,044	134.59%
TOTAL POSITIONS	59	66	7	11.86%
04				
DEPARTMENT OF PUBLIC SERVICE	ФО.	Φ0	Φ0	0.000/
STATE GENERAL FUND (Direct)	\$0	\$0	\$0	0.00%
STATE GENERAL FUND BY:	0	0	¢ο	0.000/
Interagency Transfers	0	0	\$0 \$0	0.00% 0.00%
Fees & Self-gen. Revenues Statutory Dedications	9,722,536	•	\$520,307	5.35%
Interim Emergency Board	9,722,530	10,242,843 0	\$520,307 \$0	0.00%
FEDERAL FUNDS	0	0	\$0 \$0	0.00%
TOTAL MEANS OF FINANCING	\$9,722,536	\$10,242,843	\$520,307	5.35%
TOTAL POSITIONS	98	98	φ320,307 0	0.00%
04				0.0070
DEPARTMENT OF AGRICULTURE AND FORESTRY				
STATE GENERAL FUND (Direct)	\$18,787,387	\$18,432,561	(\$354,826)	-1.89%
STATE GENERAL FUND BY:	* 10,101,001	4 · • , · • – , • • ·	(+,)	
Interagency Transfers	678,592	447,345	(\$231,247)	-34.08%
Fees & Self-gen. Revenues	6,981,777	7,281,777	\$300,000	4.30%
Statutory Dedications	37,415,484	37,442,855	\$27,371	0.07%
Interim Émergency Board	0	0	\$0	0.00%
FEDERAL FUNDS	9,809,973	9,972,168	\$162,195	1.65%
TOTAL MEANS OF FINANCING	\$73,673,213	\$73,576,706	(\$96,507)	-0.13%
TOTAL POSITIONS	612	617	5	0.82%
04				
DEPARTMENT OF INSURANCE				
STATE GENERAL FUND (Direct)	\$0	\$0	\$0	0.00%
STATE GENERAL FUND BY:				
Interagency Transfers	0	0	\$0	0.00%
Fees & Self-gen. Revenues	30,161,661	31,795,356	\$1,633,695	5.42%
Statutory Dedications	1,950,700	910,011	(\$1,040,689)	-53.35%
Interim Emergency Board	0	0	\$0	0.00%
FEDERAL FUNDS	717,475	717,475	\$0	0.00%
TOTAL MEANS OF FINANCING	\$32,829,836	\$33,422,842	\$593,006	1.81%
TOTAL POSITIONS	225	225	0	0.00%
05				
DEPARTMENT OF ECONOMIC DEVELOPMENT	\$24.702.682	\$24.255.57O	¢40 ce4 coc	E0 200/
STATE GENERAL FUND DY	\$21,703,683	\$34,355,579	\$12,651,896	58.29%
STATE GENERAL FUND BY:	702 007	105.000	(#COZ 00Z)	00.000/
Interagency Transfers	762,997	125,000	(\$637,997)	-83.62%
Fees & Self-gen. Revenues	3,531,591	2,561,237	(\$970,354)	-27.48%
Statutory Dedications	20,485,503	4,700,000	(\$15,785,503) \$0	-77.06%
Interim Emergency Board FEDERAL FUNDS	0 2,057,555	0 183,333	·	0.00%
TOTAL MEANS OF FINANCING	\$48,541,329	\$41,925,149	(\$1,874,222) (\$6,616,180)	-91.09% - 13.63%
TOTAL MEANS OF FINANCING TOTAL POSITIONS	\$48,541,329 113	\$41,925,149 113	(\$6,616,180)	0.00%
TOTAL FUSITIONS		113	U	0.00 /0

	EOBBASE Freeze 12/1/2019	Appropriated FY 2020-2021	Appropriated Over/(Under) EOB	Percentage Over/(Under) EOB
06				
DEPARTMENT OF CULTURE, RECREATION AND TOURISM STATE GENERAL FUND (Direct) STATE GENERAL FUND BY:	\$32,780,756	\$33,252,305	\$471,549	1.44%
Interagency Transfers	6,767,513	6,770,248	\$2,735	0.04%
Fees & Self-gen. Revenues	29,834,484	29,628,350	(\$206,134)	-0.69%
Statutory Dedications	17,355,827	17,611,908	\$256,081	1.48%
Interim Emergency Board	0	0	\$0	0.00%
FEDERAL FUNDS	6,838,297	6,603,297	(\$235,000)	-3.44%
TOTAL MEANS OF FINANCING	\$93,576,877	\$93,866,108	\$289,231	0.31%
TOTAL POSITIONS	\$35,576,677	690	Ψ203,231	0.00%
07			<u>_</u>	0.007
DEPARTMENT OF TRANSPORTATION AND DEVELOPMEN	Γ			
STATE GENERAL FUND (Direct) STATE GENERAL FUND BY:	\$0	\$8,367,500	\$8,367,500	100.00%
Interagency Transfers	13,067,597	12,579,338	(\$488,259)	-3.74%
Fees & Self-gen. Revenues	26,182,415	26,188,285	\$5,870	0.02%
Statutory Dedications	579,302,489	572,252,638	(\$7,049,851)	-1.22%
Interim Emergency Board	0	0	\$0	0.00%
FEDERAL FUNDS	21,632,793	21,632,793	\$0	0.00%
TOTAL MEANS OF FINANCING	\$640,185,294	\$641,020,554	\$835,260	0.13%
TOTAL POSITIONS	4,260	4,260	0	0.00%
08				
DEPARTMENT OF PUBLIC SAFETY AND CORRECTIONS STATE GENERAL FUND (Direct)	**CORRECTION SERVICE \$524,428,847	\$309,949,695	(\$214,479,152)	-40.90%
STATE GENERAL FUND BY:				
Interagency Transfers	14,024,103	214,083,991	\$200,059,888	1426.54%
Fees & Self-gen. Revenues	49,877,094	50,048,270	\$171,176	0.34%
Statutory Dedications	1,014,000	960,000	(\$54,000)	-5.33%
Interim Emergency Board	0	0	\$0	0.00%
FEDERAL FUNDS	2,230,697	2,230,697	\$0	0.00%
TOTAL MEANS OF FINANCING	\$591,574,741	\$577,272,653	(\$14,302,088)	-2.42% 0.00%
TOTAL POSITIONS 08	4,922	4,922	0	0.00%
DEPARTMENT OF PUBLIC SAFETY AND CORRECTIONS	DUDUIC SAFETY SEDVI	ree .		
STATE GENERAL FUND (Direct)	\$123,583	\$2,100,000	\$1,976,417	1599.26%
STATE GENERAL FUND (Direct) STATE GENERAL FUND BY:	\$123,303	φ2,100,000	\$1,970,417	1399.20 /6
Interagency Transfers	28,290,527	28,308,311	\$17,784	0.06%
Fees & Self-gen. Revenues	222,804,541	252,461,309	\$29,656,768	13.31%
Statutory Dedications	190,458,510	173,260,465	(\$17,198,045)	-9.03%
Interim Emergency Board	0	0	\$0	0.00%
FEDERAL FUNDS	35,811,953	35,620,960	(\$190,993)	-0.53%
TOTAL MEANS OF FINANCING	\$477,489,114	\$491,751,045	\$14,261,931	2.99%
TOTAL POSITIONS	2,683	2,683	0	0.00%
08				
DEPARTMENT OF PUBLIC SAFETY AND CORRECTIONS STATE GENERAL FUND (Direct)	\$122,374,766	\$89,885,384	(\$32,489,382)	-26.55%
STATE GENERAL FUND BY:	40.040.500	E0 000 707	#0E 000 400	400.0004
Interagency Transfers	18,016,539	53,939,737	\$35,923,198	199.39%
Fees & Self-gen. Revenues	775,487	924,509	\$149,022	19.22%
Statutory Dedications	149,022	0	(\$149,022)	-100.00%
Interim Emergency Board	0	0	\$0 \$0	0.00%
FEDERAL FUNDS	891,796 \$142,207,640	891,796 \$445,644,436	\$0	0.00%
TOTAL MEANS OF FINANCING	\$142,207,610	\$145,641,426	\$3,433,816	2.41% -0.21%
TOTAL POSITIONS	972	970	(2)	-U.Z 1 70

COUSIANA DEPARTMENT OF HEALTH STATE GENERAL FUND (Direct) \$2,486,891,678 \$2,362,832,462 \$(\$123,029,116) \$-4.95% \$174TG GENERAL FUND (Direct) \$-2.456,600,359 \$741,616,471 \$525,016,112 \$78,02% \$1547,000,000 \$325,750,000 \$335,750,000 \$336,750,000		EOBBASE Freeze 12/1/2019	Appropriated FY 2020-2021	Appropriated Over/(Under) EOB	Percentage Over/(Under) EOB
STATE GENERAL FUND (Direct) S2.485.881.578 \$2.362.832.462 (\$123.029.116) 4.95% STATE GENERAL FUND (Direct) 574.616.471 \$325.016.112 78.02% Internagency Transfers 416.800.359 741,616.471 \$325.016.112 78.02% Statudory Dedications 929.463.550 1.219.370.615 \$289.907.065 31.19% Interna Emergency Deard 0	09				
STATE GENERAL FUND BY:					
Fees & Self-gen Revenues	,	\$2,485,861,578	\$2,362,832,462	(\$123,029,116)	-4.95%
Saturary Decications					
Statutory Dedications 929.483.550 1.219.370.615 \$289.907.065 31.199.	- •				
Interim Emergency Board 10.568 962.977 12.757.613.059 \$2.187.650.062 20.70% FEDERAL FUNDS \$14.963.557.431 \$17.678.852.267 \$2.2715.294.836 18.15% TOTAL MEANS OF FINANCING \$14.963.557.431 \$17.678.852.267 \$2.2715.294.836 18.15% TOTAL POSITIONS \$2.08.169.246 \$2.11.525.892 \$3.356.646 1.61% \$7.835 \$7.876 \$6.00 \$1.0	_			\$35,750,693	6.37%
TOTAL MEANS OF FINANCING \$14,963,577,431 \$17,678,613,095 \$2,187,650,002 \$2,070% \$170 \$	· ·	929,463,550	1,219,370,615	\$289,907,065	31.19%
TOTAL MEANS OF FINANCING \$14,963,537,431 \$17,678,852,267 \$2,715,294,836 \$18,159 \$7,855 \$8,267 \$4,32 \$5,159 \$10	e i	0	0	\$0	0.00%
TOTAL POSITIONS	FEDERAL FUNDS	10,569,962,977	12,757,613,059	\$2,187,650,082	
10	TOTAL MEANS OF FINANCING	\$14,963,557,431	\$17,678,852,267	\$2,715,294,836	
	TOTAL POSITIONS	7,835	8,267	432	5.51%
STATE GENERAL FUND (Direct) \$208,169,246 \$211,525,892 \$3,356,846 1.61% STATE GENERAL FUND BY: Interagency Transfers 16,520,588 16,520,588 \$0	10				_
STATE GENERAL FUND BY:	DEPARTMENT OF CHILDREN AND FAMILY SERVICES				
Interagency Transfers	STATE GENERAL FUND (Direct)	\$208,169,246	\$211,525,892	\$3,356,646	1.61%
Fige 8 & Self-gen, Revenues 15,422,309 15,515,062 S92,753 0.60% S101007 Dedications 827,047 724,244 (\$102,753) -12,42% Interim Emergency Board 0 0 0.00% S0 0.00% FEDERAL FUNDS \$698,522,322 \$10,837,839 \$53,254,617 11,64% TOTAL MEANS OF FINANCING \$698,522,392 \$755,125,655 \$56,601,263 3.81% TOTAL POSITIONS 3,679 3,796 117 3.18% TOTAL POSITIONS \$7,962,984 \$8,050,003 \$87,019 1.09% STATE GENERAL FUND (Direct) \$1,000,000 \$0.00 0.00% STATE GENERAL FUND (DIRECT) \$1,000,000	STATE GENERAL FUND BY:				
Statutory Dedications Stat	Interagency Transfers	16,520,568	16,520,568	\$0	0.00%
Interime Emergency Board	Fees & Self-gen. Revenues	15,422,309	15,515,062	\$92,753	0.60%
PEDERAL FUNDS	Statutory Dedications	827,047	724,294	(\$102,753)	-12.42%
PEDERAL FUNDS	Interim Emergency Board	0	0	· ·	0.00%
TOTAL MEANS OF FINANCING TOTAL POSITIONS \$698,522,392 \$755,123,655 \$56,01,263 8.10% 10 3,679 3,796 3,170 3,18% 11 TEPERTMENT OF NATURAL RESOURCES STATE GENERAL FUND (Direct) \$7,962,984 \$8,050,003 \$87,019 1,098 STATE GENERAL FUND BY: Interagency Transfers 9,001,985 8,442,728 (\$559,577) 6,21% Fees & Sell-gen, Revenues 208,000 208,000 \$0 0.00% Statutory Dedications 34,565,940 40,539,169 \$5,973,229 17,28% Statutory Dedications 8,729,104 8,419,257 (\$309,847) -3,55% TOTAL MEANS OF FINANCING \$6,646,813 \$65,559,157 \$5,191,144 8,859 TOTAL MEANS OF FINANCING \$0 \$0 \$0 0.00% STATE GENERAL FUND BY: \$0 \$0 \$0 \$0 STATE GENERAL FUND (Direct) \$0 \$0 \$0 \$0 STATE GENERAL FUND BY: \$0 \$0 \$0 \$0 \$0 <td>e i</td> <td>457,583,222</td> <td>510,837,839</td> <td>\$53,254,617</td> <td>11.64%</td>	e i	457,583,222	510,837,839	\$53,254,617	11.64%
TOTAL POSITIONS 3,679 3,796 117 3.18% TOPARTMENT OF NATURAL RESOURCES STATE GENERAL FUND (Direct) \$7,962,984 \$8,050,003 \$87,019 1.09% STATE GENERAL FUND BY:	TOTAL MEANS OF FINANCING				
The parameter of Natural Resources					3.18%
STATE GENERAL FUND (Direct) \$7,962,984 \$8,050,003 \$87,019 1.09% STATE GENERAL FUND BY: Interagency Transfers 9,001,985 8,442,728 (\$559,257) -6,21% Fees & Self-gen. Revenues 208,000 208,000 \$0 0.00% Statutory Dedications 34,565,940 40,539,169 \$5,73,229 17.28% Interim Emergency Board 0 0 0 0.00% FEDERAL FUNDS 8,729,104 8,419,257 (\$309,847) -3,55% TOTAL MEANS OF FINANCING \$0,486,013 \$65,659,157 \$5,191,144 8,58% TOTAL POSITIONS 313 313 0 0.00% STATE GENERAL FUND (Direct) \$0 \$0 \$0 0.00% STATE GENERAL FUND (Direct) \$0 \$0 \$0 0.00% STATE GENERAL FUND (Direct) \$0 \$0 \$0 \$0 0.00% STATE GENERAL FUND (Direct) \$0 \$0 \$0 \$0 0.00% SERIC GENERAL FUND (DIRECT) <td></td> <td></td> <td></td> <td></td> <td></td>					
STATE GENERAL FUND BY: Interagency Transfers 9,001,985 8,442,728 (\$559,257) -6,21% Fees & Self-gen. Revenues 208,000 208,000 \$0 0,00% Statutory Dedications 34,565,940 40,539,169 \$5,973,229 17,28% Interim Emergency Board 0 0 \$5,973,229 17,28% Interim Emergency Board 0 0 \$5,973,229 17,28% Interim Emergency Board 8,729,104 8,419,257 (\$309,847) -3,55% TOTAL MEANS OF FINANCING \$60,468,013 \$65,659,157 \$5,191,144 8,58% TOTAL POSITIONS 313 313 0 0,00% STATE GENERAL FUND (Direct) \$0 \$0 \$0 \$0 0,00% STATE GENERAL FUND BY: Interagency Transfers 305,000 302,530 (\$2,470) -0,81% Interagency Transfers 305,000 657,914 \$7,914 1,22% Interim Emergency Board 0 0 \$0 0,00% FEDERAL FUNDS 0 0 \$0 0,00% FEDERAL FUNDS 0 0 \$0 0,00% TOTAL MEANS OF FINANCING \$108,466,604 \$111,893,887 \$4,387,727 4,05% TOTAL POSITIONS 733 741 8 1,09% TOTAL MEANS OF FINANCING \$108,466,604 \$112,854,331 \$4,387,727 4,05% TOTAL POSITIONS 733 741 8 1,09% TOTAL MEANS OF FINANCING \$108,466,604 \$112,854,331 \$4,387,727 4,05% TOTAL POSITIONS \$0 \$0 \$0 0,00% STATE GENERAL FUND BY: \$108,466,604 \$112,854,331 \$4,387,727 4,05% TOTAL MEANS OF FINANCING \$108,466,604 \$112,854,331 \$4,387,727 4,05% TOTAL MEANS OF FINANCING \$108,466,604 \$112,854,331 \$1,4361 \$144,361 \$1	DEPARTMENT OF NATURAL RESOURCES				
STATE GENERAL FUND BY: Interagency Transfers 9,001,985 8,442,728 (\$559,257) -6,21% Fees & Self-gen. Revenues 208,000 208,000 \$0 0,00% Statutory Dedications 34,565,940 40,539,169 \$5,973,229 17,28% Interim Emergency Board 0 0 \$5,973,229 17,28% Interim Emergency Board 0 0 \$5,973,229 17,28% Interim Emergency Board 8,729,104 8,419,257 (\$309,847) -3,55% TOTAL MEANS OF FINANCING \$60,468,013 \$65,659,157 \$5,191,144 8,58% TOTAL POSITIONS 313 313 0 0,00% STATE GENERAL FUND (Direct) \$0 \$0 \$0 \$0 0,00% STATE GENERAL FUND BY: Interagency Transfers 305,000 302,530 (\$2,470) -0,81% Interagency Transfers 305,000 657,914 \$7,914 1,22% Interim Emergency Board 0 0 \$0 0,00% FEDERAL FUNDS 0 0 \$0 0,00% FEDERAL FUNDS 0 0 \$0 0,00% TOTAL MEANS OF FINANCING \$108,466,604 \$111,893,887 \$4,387,727 4,05% TOTAL POSITIONS 733 741 8 1,09% TOTAL MEANS OF FINANCING \$108,466,604 \$112,854,331 \$4,387,727 4,05% TOTAL POSITIONS 733 741 8 1,09% TOTAL MEANS OF FINANCING \$108,466,604 \$112,854,331 \$4,387,727 4,05% TOTAL POSITIONS \$0 \$0 \$0 0,00% STATE GENERAL FUND BY: \$108,466,604 \$112,854,331 \$4,387,727 4,05% TOTAL MEANS OF FINANCING \$108,466,604 \$112,854,331 \$4,387,727 4,05% TOTAL MEANS OF FINANCING \$108,466,604 \$112,854,331 \$1,4361 \$144,361 \$1	STATE GENERAL FUND (Direct)	\$7,962,984	\$8,050,003	\$87,019	1.09%
Interagency Transfers	,	. , ,	. , ,	. ,	
Fees & Self-gen. Revenues 208,000 208,000 \$0,00% Statutory Dedications 34,565,940 40,539,169 \$5,973,229 17.28% Interime Emergency Board 0 0 0 \$0 0.00% FEDERAL FUNDS 8,729,104 8,419,257 (\$309,847) -3.55% TOTAL MEANS OF FINANCING \$60,468,013 \$65,659,157 \$5,191,144 8.58% TOTAL POSITIONS 313 313 0 0.00% STATE GENERAL FUND (Direct) \$0 \$0 \$0 0.00% FEDERAL FUND (Direct) \$0 \$0 \$0 0.00% STATE GENERAL FUNDS \$0 \$0 \$0 0.00% FEDERAL FUNDS \$10,466,604 \$112,854,331 \$4,387,727 \$4,505 <t< td=""><td></td><td>9.001.985</td><td>8.442.728</td><td>(\$559.257)</td><td>-6 21%</td></t<>		9.001.985	8.442.728	(\$559.257)	-6 21%
Statutory Dedications 34,665,940 40,539,169 \$5,973,229 17.28% interime Emergency Board 0 0 \$0 0.00% FEDERAL FUNDS 8,729,104 8,419,257 (\$309,847) -3.55% TOTAL MEANS OF FINANCING \$60,468,013 \$65,659,157 \$5,191,144 8.58% TOTAL POSITIONS 313 313 0 0.00% STATE GENERAL FUND (Direct) \$0 \$0 \$0 \$0 0.00% STATE GENERAL FUND BY: Interagency Transfers 305,000 302,530 (\$2,470) -0.81% Fees & Self-gen. Revenues 107,511,604 111,893,887 \$4,382,283 4,08% Statutory Dedications 650,000 657,914 \$7,914 1,22% Interime Emergency Board 0 0 \$0 0.00% FEDERAL FUNDS 733 741 \$8 1,09% TOTAL POSITIONS 733 741 \$8 1,09% TOTAL POSITIONS \$0 \$0 \$0 \$0	- ,				
Interim Emergency Board	<u> </u>	•	·	·	
FEDERAL FUNDS	•				
TOTAL MEANS OF FINANCING \$60,468,013 \$65,659,157 \$5,191,144 8.58% TOTAL POSITIONS 313 313 30 0.00% 12 DEPARTMENT OF REVENUE STATE GENERAL FUND (Direct) \$0 \$0 \$0 0.00% STATE GENERAL FUND BY: Interagency Transfers 305,000 302,530 (\$2,470) -0.81% Fees & Self-gen. Revenues 107,511,604 111,893,887 \$4,382,283 4.08% Statutory Dedications 650,000 657,914 \$7,914 1.22% Interim Emergency Board 0 0 \$0 0.00% FEDERAL FUNDS 0 0 \$0 0.00% TOTAL MEANS OF FINANCING \$108,466,604 \$112,854,331 \$4,387,727 4.05% TOTAL POSITIONS 733 741 8 1.09% STATE GENERAL FUND (Direct) \$0 \$0 \$0 0.00% STATE GENERAL FUND (Direct) \$0 \$0 \$0 0.00% STATE GENERAL FUND (Direct) \$0 \$0 </td <td>e i</td> <td>•</td> <td><u> </u></td> <td>·</td> <td></td>	e i	•	<u> </u>	·	
TOTAL POSITIONS 313 313 0 0.00% 12 DEPARTMENT OF REVENUE STATE GENERAL FUND (Direct) \$0 \$0 \$0 0.00% STATE GENERAL FUND BY: Interagency Transfers 305,000 302,530 (\$2,470) -0.81% Fees & Self-gen. Revenues 107,511,604 111,893,887 \$4,382,283 4.08% Statutory Dedications 650,000 650,914 \$7,914 1.22% Interim Emergency Board 0 0 \$0 0.00% FEDERAL FUNDS 0 0 \$0 0.00% FEDERAL FUNDS \$108,466,604 \$112,854,331 \$4,387,727 4.05% TOTAL MEANS OF FINANCING \$108,466,604 \$112,854,331 \$43,387,727 4.05% TOTAL POSITIONS \$0 \$0 \$0 0.00% STATE GENERAL FUND (Direct) \$0 \$0 \$0 0.00% STATE GENERAL FUND BY: \$1 \$144,361 \$41,20% \$6 \$1,20,20% \$0 \$0 \$0 \$0				•	
Table Tabl					
STATE GENERAL FUND (Direct)		313	313	<u> </u>	0.0070
STATE GENERAL FUND (Direct) \$0 \$0 \$0 0.00% STATE GENERAL FUND BY: Interagency Transfers 305,000 \$0 \$2,470) -0.81% Fees & Self-gen. Revenues 107,511,604 111,893,887 \$4,382,283 4.08% Statutory Dedications 650,000 657,914 \$7,914 1.22% Interim Emergency Board 0 0 \$0 0.00% FEDERAL FUNDS 0 0 \$0 0.00% TOTAL MEANS OF FINANCING \$108,466,604 \$112,854,331 \$4,387,727 4.05% TOTAL POSITIONS \$108,466,604 \$112,854,331 \$4,387,727 4.05% DEPARTMENT OF ENVIRONMENTAL QUALITY \$0 \$0 \$0 0.00% STATE GENERAL FUND (Direct) \$0 \$0 \$0 0.00% STATE GENERAL FUND BY: \$1 \$1,00 \$0 \$0 0.00% STATE GENERAL FUND BY: \$1 \$1,00 \$1,00 \$0 \$0 0.00% Fees & Self-gen. Revenues 24,790 78,72					
STATE GENERAL FUND BY: Interagency Transfers 305,000 302,530 (\$2,470) -0.81% Fees & Self-gen. Revenues 107,511,604 111,893,887 \$4,382,283 4.08% Statutory Dedications 650,000 657,914 \$7,914 1.22% Interim Emergency Board 0 0 \$0 0.00% FEDERAL FUNDS 0 0 \$0 0.00% TOTAL MEANS OF FINANCING \$108,466,604 \$112,854,331 \$4,387,727 4.05% TOTAL POSITIONS 733 741 8 1.09% 13 STATE GENERAL FUND (Direct) \$0 \$0 \$0 0.00% STATE GENERAL FUND BY: \$0 \$0 \$0 0.00% STATE GENERAL FUND BY: \$0 \$0 \$0 0.00% Fees & Self-gen. Revenues 24,790 78,728,138 \$78,703,348 317480.23% Statutory Dedications 120,671,105 38,727,830 (\$81,943,275) -67,91% Interim Emergency Board 0 0 \$0		0.2	Φ0	0.2	0.00%
Interagency Transfers 305,000 302,530 (\$2,470) -0.81% Fees & Self-gen. Revenues 107,511,604 111,893,887 \$4,382,283 4.08% Statutory Dedications 650,000 657,914 \$7,914 1.22% Interim Emergency Board 0 0 \$0 0.00% FEDERAL FUNDS 0 0 \$0 0.00% TOTAL MEANS OF FINANCING \$108,466,604 \$112,854,331 \$4,387,727 4.05% \$108,466,604 \$112,854,331 \$4,387,727 4.05% \$108,466,604 \$112,854,331 \$4,387,727 4.05% \$108,466,604 \$112,854,331 \$4,387,727 4.05% \$108,466,604 \$112,854,331 \$4,387,727 4.05% \$108,466,604 \$112,854,331 \$4,387,727 4.05% \$108,466,604 \$112,854,331 \$4,387,727 4.05% \$108,466,604 \$112,854,331 \$1,09% \$108,466,604 \$112,854,331 \$1,09% \$108,466,604 \$112,854,331 \$1,09%	,	ΨΟ	ΨΟ	Φ0	0.0076
Fees & Self-gen. Revenues 107,511,604 111,893,887 \$4,382,283 4.08% Statutory Dedications 650,000 657,914 \$7,914 1.22% Interim Emergency Board 0 0 \$0 0.00% FEDERAL FUNDS 0 0 \$0 0.00% TOTAL MEANS OF FINANCING \$108,466,604 \$112,854,331 \$4,387,227 4.05% TOTAL POSITIONS 733 741 8 1.09% DEPARTMENT OF ENVIRONMENTAL QUALITY STATE GENERAL FUND (Direct) \$0 \$0 \$0 0.00% STATE GENERAL FUND BY: 1 \$0 \$0 \$0 0.00% STATE GENERAL FUND BY: 30,000 174,361 \$144,361 481.20% Fees & Self-gen. Revenues 24,790 78,728,138 \$78,703,348 317480.23% Statutory Dedications 120,671,105 38,727,830 (\$81,943,275) -67.91% Interim Emergency Board 0 0 \$0 0.00% FEDERAL FUNDS 19,634,301 19,634,301		30E 000	202 520	(\$2.4 7 0)	0.010/
Statutory Dedications 650,000 657,914 \$7,914 1.22% Interim Emergency Board 0 0 \$0 0.00% FEDERAL FUNDS 0 0 \$0 0.00% TOTAL MEANS OF FINANCING \$108,466,604 \$112,854,331 \$4,387,727 4.05% TOTAL POSITIONS 733 741 8 1.09% DEPARTMENT OF ENVIRONMENTAL QUALITY STATE GENERAL FUND (Direct) \$0 \$0 \$0 0.00% STATE GENERAL FUND BY: Interagency Transfers 30,000 174,361 \$144,361 481.20% Fees & Self-gen. Revenues 24,790 78,728,138 \$78,703,348 317480.23% Statutory Dedications 120,671,105 38,727,830 (\$81,943,275) -67.91% Interim Emergency Board 0 0 \$0 0.00% FEDERAL FUNDS 19,634,301 19,634,301 \$0 0.00% TOTAL MEANS OF FINANCING \$140,360,196 \$137,264,630 (\$3,095,566) -2.21%	- -	•			
Interim Emergency Board 0	•				
FEDERAL FUNDS 0 \$0 0.00% TOTAL MEANS OF FINANCING TOTAL POSITIONS \$108,466,604 \$112,854,331 \$4,387,727 4.05% 733 741 8 1.09% 13 DEPARTMENT OF ENVIRONMENTAL QUALITY STATE GENERAL FUND (Direct) \$0 \$0 \$0 0.00% STATE GENERAL FUND BY: \$0 \$0 \$0 0.00% STATE GENERAL FUND BY: \$0 \$0 \$0 0.00% Fees & Self-gen. Revenues 24,790 78,728,138 \$78,703,348 317480.23% Statutory Dedications 120,671,105 38,727,830 (\$81,943,275) -67.91% Interim Emergency Board 0 0 \$0 0.00% FEDERAL FUNDS 19,634,301 19,634,301 \$0 0.00% TOTAL MEANS OF FINANCING \$140,360,196 \$137,264,630 (\$3,095,566) -2.21%	· · · · · · · · · · · · · · · · · · ·	·			
TOTAL MEANS OF FINANCING \$108,466,604 \$112,854,331 \$4,387,727 4.05% TOTAL POSITIONS 733 741 8 1.09% DEPARTMENT OF ENVIRONMENTAL QUALITY STATE GENERAL FUND (Direct) \$0 \$0 \$0 0.00% STATE GENERAL FUND BY: Interagency Transfers 30,000 174,361 \$144,361 481.20% Fees & Self-gen. Revenues 24,790 78,728,138 \$78,703,348 317480.23% Statutory Dedications 120,671,105 38,727,830 (\$81,943,275) -67.91% Interim Emergency Board 0 0 \$0 0.00% FEDERAL FUNDS 19,634,301 19,634,301 \$0 0.00% TOTAL MEANS OF FINANCING \$140,360,196 \$137,264,630 (\$3,095,566) -2.21%	e i		_		
TOTAL POSITIONS 733 741 8 1.09% DEPARTMENT OF ENVIRONMENTAL QUALITY STATE GENERAL FUND (Direct) \$0 \$0 \$0 0.00% STATE GENERAL FUND BY: Interagency Transfers 30,000 174,361 \$144,361 481.20% Fees & Self-gen. Revenues 24,790 78,728,138 \$78,703,348 317480.23% Statutory Dedications 120,671,105 38,727,830 (\$81,943,275) -67.91% Interim Emergency Board 0 0 \$0 0.00% FEDERAL FUNDS 19,634,301 19,634,301 \$0 0.00% TOTAL MEANS OF FINANCING \$140,360,196 \$137,264,630 (\$3,095,566) -2.21%				•	
DEPARTMENT OF ENVIRONMENTAL QUALITY STATE GENERAL FUND (Direct) \$0 \$0 \$0 \$0 \$0 \$0 \$0 \$0 \$0 \$0 \$0 \$0 \$0					
DEPARTMENT OF ENVIRONMENTAL QUALITY STATE GENERAL FUND (Direct) \$0 \$0 \$0 \$0 0.00% STATE GENERAL FUND BY: Interagency Transfers 30,000 174,361 \$144,361 481.20% Fees & Self-gen. Revenues 24,790 78,728,138 \$78,703,348 317480.23% Statutory Dedications 120,671,105 38,727,830 (\$81,943,275) -67.91% Interim Emergency Board 0 0 \$0 0.00% FEDERAL FUNDS 19,634,301 19,634,301 \$0 0.00% TOTAL MEANS OF FINANCING \$140,360,196 \$137,264,630 (\$3,095,566) -2.21%		733	741	8	1.09%
STATE GENERAL FUND (Direct) \$0 \$0 \$0 0.00% STATE GENERAL FUND BY: Interagency Transfers 30,000 174,361 \$144,361 481.20% Fees & Self-gen. Revenues 24,790 78,728,138 \$78,703,348 317480.23% Statutory Dedications 120,671,105 38,727,830 (\$81,943,275) -67.91% Interim Emergency Board 0 0 \$0 0.00% FEDERAL FUNDS 19,634,301 19,634,301 \$0 0.00% TOTAL MEANS OF FINANCING \$140,360,196 \$137,264,630 (\$3,095,566) -2.21%					
STATE GENERAL FUND BY: Interagency Transfers 30,000 174,361 \$144,361 481.20% Fees & Self-gen. Revenues 24,790 78,728,138 \$78,703,348 317480.23% Statutory Dedications 120,671,105 38,727,830 (\$81,943,275) -67.91% Interim Emergency Board 0 0 \$0 0.00% FEDERAL FUNDS 19,634,301 19,634,301 \$0 0.00% TOTAL MEANS OF FINANCING \$140,360,196 \$137,264,630 (\$3,095,566) -2.21%		•	^ -	^ -	
Interagency Transfers 30,000 174,361 \$144,361 481.20% Fees & Self-gen. Revenues 24,790 78,728,138 \$78,703,348 317480.23% Statutory Dedications 120,671,105 38,727,830 (\$81,943,275) -67.91% Interim Emergency Board 0 0 \$0 0.00% FEDERAL FUNDS 19,634,301 19,634,301 \$0 0.00% TOTAL MEANS OF FINANCING \$140,360,196 \$137,264,630 (\$3,095,566) -2.21%	,	\$0	\$0	\$0	0.00%
Fees & Self-gen. Revenues 24,790 78,728,138 \$78,703,348 317480.23% Statutory Dedications 120,671,105 38,727,830 (\$81,943,275) -67.91% Interim Emergency Board 0 0 \$0 0.00% FEDERAL FUNDS 19,634,301 19,634,301 \$0 0.00% TOTAL MEANS OF FINANCING \$140,360,196 \$137,264,630 (\$3,095,566) -2.21%					
Statutory Dedications 120,671,105 38,727,830 (\$81,943,275) -67.91% Interim Emergency Board 0 0 \$0 0.00% FEDERAL FUNDS 19,634,301 19,634,301 \$0 0.00% TOTAL MEANS OF FINANCING \$140,360,196 \$137,264,630 (\$3,095,566) -2.21%		•	·		
Interim Emergency Board 0 0 \$0 0.00% FEDERAL FUNDS 19,634,301 19,634,301 \$0 0.00% TOTAL MEANS OF FINANCING \$140,360,196 \$137,264,630 (\$3,095,566) -2.21%	<u> </u>	•			
FEDERAL FUNDS 19,634,301 19,634,301 \$0 0.00% TOTAL MEANS OF FINANCING \$140,360,196 \$137,264,630 (\$3,095,566) -2.21%	The state of the s	120,671,105	38,727,830	(\$81,943,275)	-67.91%
TOTAL MEANS OF FINANCING \$140,360,196 \$137,264,630 (\$3,095,566) -2.21%	Interim Emergency Board	0	0		0.00%
	FEDERAL FUNDS	19,634,301	19,634,301	\$0	
TOTAL POSITIONS 706 710 4 0.57%	TOTAL MEANS OF FINANCING	\$140,360,196	\$137,264,630	(\$3,095,566)	-2.21%
	TOTAL POSITIONS	706	710	4	0.57%

	TOTAL			
	EOBBASE Freeze 12/1/2019	Appropriated FY 2020-2021	Appropriated Over/(Under) EOB	Percentage Over/(Under) EOB
14	12 1/2013	1 1 2020 2021	LOD	205
Louisiana Workforce Commission				
STATE GENERAL FUND (Direct)	\$8,595,933	\$10,645,933	\$2,050,000	23.85%
STATE GENERAL FUND BY:				
Interagency Transfers	6,603,143	5,299,209	(\$1,303,934)	-19.75%
Fees & Self-gen. Revenues	272,219	72,219	(\$200,000)	-73.47%
Statutory Dedications	112,822,909	112,523,758	(\$299,151)	-0.27%
Interim Emergency Board	0	0	\$0	0.00%
FEDERAL FUNDS	159,788,188	158,678,725	(\$1,109,463)	-0.69%
TOTAL MEANS OF FINANCING	\$288,082,392	\$287,219,844	(\$862,548)	-0.30%
TOTAL POSITIONS	1,060	1,051	(9)	-0.85%
16				
DEPARTMENT OF WILDLIFE AND FISHERIES	Φ0	Φ0	Φ0	0.000/
STATE GENERAL FUND (Direct)	\$0	\$0	\$0	0.00%
STATE GENERAL FUND BY:	40,400,077	40.700.700	#0.050.000	40.000/
Interagency Transfers	13,480,677	19,730,769	\$6,250,092	46.36%
Fees & Self-gen. Revenues	366,976	2,967,291	\$2,600,315	708.58%
Statutory Dedications Interim Emergency Board	110,225,733 0	101,707,347 0	(\$8,518,386) \$0	-7.73% 0.00%
FEDERAL FUNDS	31,988,681	34,057,056	\$2,068,375	6.47%
TOTAL MEANS OF FINANCING	\$1,960,061 \$156,062,067	\$158,462,463	\$2,400,396	1.54%
TOTAL POSITIONS	909	909	φ2,400,330	0.00%
17		303		0.0070
DEPARTMENT OF CIVIL SERVICE				
STATE GENERAL FUND (Direct)	\$5,609,518	\$5,825,958	\$216,440	3.86%
STATE GENERAL FUND BY:	φο,σοσ,σ.σ	4 0,0 2 0,000	Ψ=.0,0	0.0070
Interagency Transfers	12,279,406	13,040,082	\$760,676	6.19%
Fees & Self-gen. Revenues	1,379,199	3,964,054	\$2,584,855	187.42%
Statutory Dedications	2,390,651	0	(\$2,390,651)	-100.00%
Interim Emergency Board	0	0	\$0	0.00%
FEDERAL FUNDS	0	0	\$0	0.00%
TOTAL MEANS OF FINANCING	\$21,658,774	\$22,830,094	\$1,171,320	5.41%
TOTAL POSITIONS	174	178	4	2.30%
18				
RETIREMENT SYSTEMS				
STATE GENERAL FUND (Direct)	\$0	\$0	\$0	0.00%
STATE GENERAL FUND BY:				
Interagency Transfers	0	0	\$0	0.00%
Fees & Self-gen. Revenues	0	0	\$0	0.00%
Statutory Dedications	0	0	\$0	0.00%
Interim Emergency Board	0	0	\$0	0.00%
FEDERAL FUNDS	0	0	\$0	0.00%
TOTAL MEANS OF FINANCING	<u>\$0</u>	\$0	\$0	0.00%
TOTAL POSITIONS	0	0	0	0.00%
19				
HIGHER EDUCATION	\$4,062,049,047	COCO 474 122	(\$00 E74 044)	0.040/
STATE GENERAL FUND BY:	\$1,062,048,947	\$968,474,133	(\$93,574,814)	-8.81%
STATE GENERAL FUND BY:	10.005.056	25 047 256	¢ E 022 000	OF 100/
Interagency Transfers	19,985,256	25,017,256	\$5,032,000	25.18%
Fees & Self-gen. Revenues	1,544,690,041	1,580,606,057	\$35,916,016	2.33%
Statutory Dedications Interim Emergency Board	153,967,708 0	144,129,895 0	(\$9,837,813) \$0	-6.39%
FEDERAL FUNDS	73,046,796	70,217,796	\$0 (\$2,829,000)	0.00%
TOTAL MEANS OF FINANCING	\$2,853,738,748	\$2,788,445,137	(\$2,829,000) (\$65,293,611)	-3.87% -2.29%
TOTAL MEANS OF FINANCING TOTAL POSITIONS	<u>\$2,033,736,746</u>	\$2,766,445,137 0	(\$65,293,611)	0.00%
TOTAL FUSITIONS		U	U	0.00 /6

	IOIAL			_
	EOBBASE Freeze 12/1/2019	Appropriated FY 2020-2021	Appropriated Over/(Under) EOB	Percentage Over/(Under) EOB
19	12/1/2013	1 1 2020-2021	LOB	LOB
SPECIAL SCHOOLS & COMMISSIONS				
STATE GENERAL FUND (Direct)	\$47,527,508	\$47,720,367	\$192,859	0.41%
STATE GENERAL FUND BY:	+ /- /	+ , -,	+ - ,	
Interagency Transfers	29,209,244	10,176,329	(\$19,032,915)	-65.16%
Fees & Self-gen. Revenues	3,263,033	3,248,033	(\$15,000)	-0.46%
Statutory Dedications	24,112,290	24,185,188	\$72,898	0.30%
Interim Emergency Board	0	0	\$0	0.00%
FEDERAL FUNDS	0	0	\$0	0.00%
TOTAL MEANS OF FINANCING	\$104,112,075	\$85,329,917	(\$18,782,158)	-18.04%
TOTAL POSITIONS	822	605	(217)	-26.40%
19				
DEPARTMENT OF EDUCATION				
STATE GENERAL FUND (Direct)	\$3,719,235,313	\$3,725,737,125	\$6,501,812	0.17%
STATE GENERAL FUND BY:				
Interagency Transfers	189,153,006	201,022,593	\$11,869,587	6.28%
Fees & Self-gen. Revenues	51,428,223	50,426,848	(\$1,001,375)	-1.95%
Statutory Dedications	314,312,813	335,996,489	\$21,683,676	6.90%
Interim Emergency Board	0	0	\$0	0.00%
FEDERAL FUNDS	1,216,488,035	1,624,680,719	\$408,192,684	33.56%
TOTAL MEANS OF FINANCING	\$5,490,617,390	\$5,937,863,774	\$447,246,384	8.15%
TOTAL POSITIONS	569	633	64	11.25%
19				
LSUMC HEALTH CARE SERVICES DIVISION				
STATE GENERAL FUND (Direct)	\$23,981,083	\$24,766,943	\$785,860	3.28%
STATE GENERAL FUND BY:				
Interagency Transfers	17,616,847	17,700,261	\$83,414	0.47%
Fees & Self-gen. Revenues	15,670,284	16,019,498	\$349,214	2.23%
Statutory Dedications	0	0	\$0	0.00%
Interim Emergency Board	0	0	\$0	0.00%
FEDERAL FUNDS	4,850,666	4,993,082	\$142,416	2.94%
TOTAL MEANS OF FINANCING	\$62,118,880	\$63,479,784	\$1,360,904	2.19%
TOTAL POSITIONS	0	0	0	0.00%
20				
OTHER REQUIREMENTS				
STATE GENERAL FUND (Direct)	\$546,758,271	\$398,132,921	(\$148,625,350)	-27.18%
STATE GENERAL FUND BY:				
Interagency Transfers	38,563,812	157,150,244	\$118,586,432	307.51%
Fees & Self-gen. Revenues	14,436,957	14,436,957	\$0	0.00%
Statutory Dedications	269,048,621	516,244,372	\$247,195,751	91.88%
Interim Emergency Board	0	0	\$0	0.00%
FEDERAL FUNDS	11,114,109	25,114,109	\$14,000,000	125.97%
TOTAL MEANS OF FINANCING	\$879,921,770	\$1,111,078,603	\$231,156,833	26.27%
TOTAL POSITIONS	0	0	0	0.00%
00				
STATE OF LOUISIANA - GENERAL APPROPRIATION BILL	.	•		
STATE GENERAL FUND (Direct)	\$9,058,342,682	\$8,495,885,736	(\$562,456,946)	-6.21%
STATE GENERAL FUND BY:				
Interagency Transfers	958,256,713	1,637,748,152	\$679,491,439	70.91%
Fees & Self-gen. Revenues	2,887,831,367	3,079,965,157	\$192,133,790	6.65%
Statutory Dedications	3,141,944,896	4,015,862,304	\$873,917,408	27.81%
Interim Emergency Board	0	0	\$0	0.00%
FEDERAL FUNDS	14,356,314,525	17,520,482,374	\$3,164,167,849	22.04%
TOTAL MEANS OF FINANCING	\$30,402,690,183	\$34,749,943,723	\$4,347,253,540	14.30%
TOTAL POSITIONS	35,603	36,027	424	1.19%

Table Tabl		EOBBASE Freeze 12/1/2019	Appropriated FY 2020-2021	Appropriated Over/(Under) EOB	Percentage Over/(Under) EOB
STATE GENERAL FUND Direct S0 \$0 \$0 \$0 \$0 \$0 \$0 \$0	21				
STATE CENERAL FUND BY: Interagency Transfers					
Fees & Self-pen Revenues	, ,	\$0	\$0	\$0	0.00%
Fose & Soft-gen, Revenues					
Statutory Dedications	- -				
Interim Emergency Board 0	<u> </u>				
FEBERAL FUNDS	•	126,000,000	159,988,458		
TOTAL MEANS OF FINANCING \$2,351,269,821 \$2,426,315,093 \$75,045,272 \$3.19% \$1.214	The state of the s	0	0	•	
1,214				· · · · · · · · · · · · · · · · · · ·	
				\$75,045,272	
NON-PPROPRIATED REQUIREMENTS \$153,966,015 \$533,966,016 \$533,966,016 \$533,966,016 \$153,969,029 \$100,000 \$1		1,214	1,217	3	0.25%
STATE GENERAL FUND (Direct) \$539,966,015 \$523,576,086 \$(\$16,389,929) 3.04% STATE GENERAL FUND BY: Interagency Transfers 0 0 0 0 \$0 0.00% S0 0.00% Febre & Self-gen, Revenues 0 0 0 0 \$0 0.00% S0 0.00% Solution by Dedications S12,72,000 \$13,297,000 1-6,39% Interine Emergency Board 0 0 0 \$0 0.00% S0 0.00%					
STATE GENERAL FUND BY:					
Interagency Transfers	,	\$539,966,015	\$523,576,086	(\$16,389,929)	-3.04%
Fines & Self-gen, Revenues					
Statutory Dedications S1,272,000 G7,975,000 (\$13,297,000) 1-6,38% Interim Emergency Board 0 0 0 0 \$0 0.00% CDEPARL FUNDS 0 0 0 0 0 0.00% CDEPARL FUNDS 0 0 0 0 0 0.00% CDEPARL FUNDS 0 0 0 0 0.00% CDEPARL FUNDS	• ,	0	0	-	
Interim Emergency Board 0	<u> </u>	0	0	\$0	0.00%
FODERAL FUNDS	Statutory Dedications	81,272,000	67,975,000	(\$13,297,000)	-16.36%
TOTAL MEANS OF FINANCING \$621,238,015 \$591,551,086 \$(29,686,929) 4.78% TOTAL POSITIONS 0 0 0 0.00% 22 TOTHER APPROPRIATIONS - JUDICIAL EXPENSE STATE GENERAL FUND (Direct) \$151,460,091 \$152,056,972 \$596,881 0.39% STATE GENERAL FUND BY: Interagency Transfers 9,392,850 13,392,850 \$4,000,000 42,55% Fees & Self-gen, Revenues 9,392,850 10,240,925 \$0 0.00% Statutory Dedications 10,240,925 10,240,925 \$0 0.00% Heim Emergency Board 0 0 \$0 0.00% FEDERAL FUNDS \$171,093,866 \$175,690,747 \$4,596,81 2.69% TOTAL MEANS OF FINANCING \$171,093,866 \$61,242,871 \$(1,230,085) -1.97% STATE GENERAL FUND (Diffect) \$62,472,956 \$61,242,871 \$(1,230,085) -1.97% STATE GENERAL FUND (Diffect) \$62,472,956 \$61,242,871 \$(1,230,085) -1.97% STATE GENERAL FUND (Diffect) \$62,472,956 \$61,242,871	Interim Emergency Board	0	0	\$0	0.00%
TOTAL POSITIONS	FEDERAL FUNDS	0	0	\$0	
CTHER APPROPRIATIONS - JUDICIAL EXPENSE STATE GENERAL FUND (Direct) \$151,460,091 \$152,056,972 \$596,881 0.039% STATE GENERAL FUND BY:	TOTAL MEANS OF FINANCING	\$621,238,015	\$591,551,086	(\$29,686,929)	
STATE GENERAL FUND (Direct) \$15,460,091 \$152,056,972 \$596,881 0.39% \$57ATE GENERAL FUND (Direct) \$15,460,091 \$152,056,972 \$596,881 0.39% \$57ATE GENERAL FUND (Direct) \$1,460,091 \$152,056,972 \$596,881 \$1,3392,850 \$4,000,000 \$42,59% \$698,881 \$9,392,850 \$13,3392,850 \$4,000,000 \$0,000% \$100,000% \$1	TOTAL POSITIONS	0	0	0	0.00%
STATE GENERAL FUND (Direct) \$151,460,091 \$152,056,972 \$596,881 0.39% STATE GENERAL FUND BY: Interagency Transfers 9,392,850 13,392,850 \$4,000,000 42,59% Fees & Self-gen. Revenues 0 0 0 \$0 0.00% Statutory Dedications 10,240,925 10,240,925 \$0 0.00% Interim Emergency Board 0 0 \$0 0.00% FEDERAL FUNDS 0 0 \$0 0.00% TOTAL MEANS OF FINANCING \$171,093,866 \$175,690,747 \$4,596,881 2.69% TOTAL POSITIONS \$171,093,866 \$175,690,747 \$4,596,881 2.69% TOTAL POSITIONS \$62,472,956 \$61,242,871 \$(1,230,085) -1.97% STATE GENERAL FUND (Direct) \$62,472,956 \$61,242,871 \$(1,230,085) -1.97% STATE GENERAL FUND (Direct) \$62,472,956 \$61,242,871 \$(1,230,085) -1.97% STATE GENERAL FUND (Direct) \$62,472,956 \$61,242,871 \$(1,230,085) -1.97% FEDERAL FUND (Direct)	23				
STATE GENERAL FUND BY: Interagency Transfers 9,392,850 13,392,850 \$4,000,000 42,599 Fees & Self-gen. Revenues 0 0 0 0 \$0 0,00% Statutory Dedications 10,240,925 10,240,925 \$0 0,00% 10,00% Interim Emergency Board 0 0 0 \$0 0,00% FEDERAL FUNDS 0 0 0 \$0 0,00% TOTAL MEANS OF FINANCING \$171,093,866 \$175,690,747 \$4,596,881 2,69% TOTAL POSITIONS 0 0 0 0 0 0,00% TOTAL POSITIONS 0 0 0 0 0,00% TOTAL MEANS OF FINANCING \$171,093,866 \$175,690,747 \$4,596,881 2,69% TOTAL POSITIONS TOTAL POSITIONS S62,472,956 \$61,242,871 \$(\$1,230,085) -1,97% STATE GENERAL FUND (Direct) \$62,472,956 \$61,242,871 \$(\$1,230,085) -1,97% STATE GENERAL FUND BY: Interagency Transfers 0 5,500,000 \$5,500,000 100,00% S68 S61,942,871 S64,941,941 S64,9	OTHER APPROPRIATIONS - JUDICIAL EXPENSE				
Interagency Transfers	STATE GENERAL FUND (Direct)	\$151,460,091	\$152,056,972	\$596,881	0.39%
Fees & Self-gen. Revenues 0 0 \$0 0.00% Statutory Dedications 10,240,925 10,240,925 \$0 0.00% Interime Emergency Board 0 0 \$0 0.00% FEDERAL FUNDS 0 0 \$0 0.00% TOTAL MEANS OF FINANCING \$171,093,866 \$175,690,747 \$4,596,881 2.69% TOTAL POSITIONS CONTRACT POSITIONS - LEGISLATIVE EXPENSE STATE GENERAL FUND (Direct) \$62,472,956 \$61,242,871 \$1,230,085 -1.97% STATE GENERAL FUND (Direct) \$62,472,956 \$61,242,871 \$1,230,085 -1.97% STATE GENERAL FUND (Direct) \$62,472,956 \$61,242,871 \$1,230,085 -1.97% Interagency Transfers 0 5,500,000 \$5,500,000 100,00% FEDERAL FUND BY: 10,000,000 10,271,501 \$271,501 2.72% Interime Emergency Board 0 0 \$0 0.00% FEDERAL FUNDS \$99,999 \$100,539,415	STATE GENERAL FUND BY:				
Statutory Dedications 10,240,925 10,240,925 \$0 0.00% Interim Emergency Board 0 0 \$0 0.00% FEDERAL FUNDS 0 0 0 0.00% TOTAL MEANS OF FINANCING \$171,093,866 \$175,690,747 \$4,596,881 2.69% TOTAL POSITIONS 0 0 0 0.00% 24 0 0 0 0 0.00% COTHER APPROPRIATIONS - LEGISLATIVE EXPENSE STATE GENERAL FUND (Direct) \$62,472,956 \$61,242,871 \$1,230,085 -1,197% STATE GENERAL FUND BY: 1 \$5,500,000 \$5,500,000 100,00% Fees & Self-gen. Revenues 23,525,043 23,525,043 \$0 0,00% Statutory Dedications 10,000,000 10,271,501 \$271,501 2,72% Interime Emergency Board 0 0 \$0 0.00% FEDERAL FUNDS 0 0 \$0 0.00% TOTAL MEANS OF FINANCING \$95,997,999 \$100,539,415 \$4,541,416 4	Interagency Transfers	9,392,850	13,392,850	\$4,000,000	42.59%
Interim Emergency Board	Fees & Self-gen. Revenues	0	0	\$0	0.00%
FEDERAL FUNDS	Statutory Dedications	10,240,925	10,240,925	\$0	0.00%
TOTAL MEANS OF FINANCING TOTAL POSITIONS \$171,093,866 \$175,690,747 \$4,596,881 2.69% 24 0 0 0 0.00% OTHER APPROPRIATIONS - LEGISLATIVE EXPENSE STATE GENERAL FUND (Direct) \$62,472,956 \$61,242,871 (\$1,230,085) -1.97% STATE GENERAL FUND BY: Interagency Transfers 0 5,500,000 \$5,500,000 100.00% Fess & Self-gen. Revenues 23,525,043 \$0 0.00% Statutory Dedications 10,000,000 10,271,501 \$271,501 2.72% Interim Emergency Board 0 0 \$0 0.00% FEDERAL FUNDS 0 0 \$0 0.00% TOTAL MEANS OF FINANCING \$95,997,999 \$100,539,415 \$4,541,416 4.73% TOTAL POSITIONS 0 0 0 0.00% STATE GENERAL FUND (Direct) \$0 \$0 0.00% STATE GENERAL FUND (Direct) \$0 \$0 0.00% STATE GENERAL FUND (Direct) \$0 \$0 0.00%	Interim Emergency Board	0	0	\$0	0.00%
TOTAL POSITIONS 0 0 0 0.00% 24 OTHER APPROPRIATIONS - LEGISLATIVE EXPENSE STATE GENERAL FUND (Direct) \$62,472,956 \$61,242,871 (\$1,230,085) -1.97% STATE GENERAL FUND BY: 1.000,000 \$5,500,000 \$5,500,000 100.00% Fees & Self-gen. Revenues 23,525,043 23,525,043 \$0 0.00% Statutory Dedications 10,000,000 10,271,501 \$27,25 Interim Emergency Board 0 0 \$0 0.00% FEDERAL FUNDS 0 0 \$0 0.00% FEDERAL FUNDS \$95,997,999 \$100,539,415 \$4,541,416 4.73% TOTAL MEANS OF FINANCING \$95,997,999 \$100,539,415 \$4,541,416 4.73% TOTHER APPROPRIATIONS - SPECIAL ACTS STATE GENERAL FUND (Direct) \$0 \$0 0.00% STATE GENERAL FUND BY: STATE GENERAL FUND BY: \$0 \$0 \$0 0.00% Fees & Self-gen. Revenues 0 0 \$0 0.00% 0.00%	FEDERAL FUNDS	0	0	\$0	0.00%
### Case	TOTAL MEANS OF FINANCING	\$171,093,866	\$175,690,747	\$4,596,881	
OTHER APPROPRIATIONS - LEGISLATIVE EXPENSE STATE GENERAL FUND (Direct) \$62,472,956 \$61,242,871 (\$1,230,085) -1.97% STATE GENERAL FUND BY: Interagency Transfers 0 5,500,000 \$5,500,000 100.00% Fees & Self-gen. Revenues 23,525,043 23,525,043 \$0 0.00% Statutory Dedications 10,000,000 10,271,501 \$271,501 2.72% Interim Emergency Board 0 0 \$0 0.00% FEDERAL FUNDS 0 0 \$0 0.00% FEDERAL FUNDS \$95,997,999 \$100,539,415 \$4,541,416 4.73% TOTAL MEANS OF FINANCING \$95,997,999 \$100,539,415 \$4,541,416 4.73% TOTAL POSITIONS \$9 \$0 \$0 0.00% STATE GENERAL FUND (Direct) \$0 \$0 \$0 0.00% STATE GENERAL FUND BY: Interagency Transfers 0 \$0 \$0 0.00% Fees & Self-gen. Revenues 0 0 \$0 0.00% Statutory Dedic	TOTAL POSITIONS	0	0	0	0.00%
STATE GENERAL FUND (Direct) \$62,472,956 \$61,242,871 (\$1,230,085) -1.97% STATE GENERAL FUND BY: Interagency Transfers 0 5,500,000 \$5,500,000 100.00% Fees & Self-gen. Revenues 23,525,043 23,525,043 \$0 0.00% Statutory Dedications 10,000,000 10,271,501 \$271,501 2.72% Interim Emergency Board 0 0 \$0 0.00% FEDERAL FUNDS 0 0 \$0 0.00% FEDERAL FUNDS 0 0 \$0 0.00% TOTAL MEANS OF FINANCING \$95,997,999 \$100,539,415 \$4,541,416 4.73% TOTAL POSITIONS \$0 0 0 0.00% 25 **** OTATE GENERAL FUND (Direct) \$0 \$0 \$0 0.00% STATE GENERAL FUND BY: *** *** *** *** *** *** *** *** *** *** *** *** *** *** *** *** *** *** ***	24				
STATE GENERAL FUND BY: Interagency Transfers 0 5,500,000 \$5,500,000 100.00% Fees & Self-gen. Revenues 23,525,043 23,525,043 \$0 0.00% Statutory Dedications 10,000,000 10,271,501 \$271,501 2.72% Interim Emergency Board 0 0 \$0 0.00% FEDERAL FUNDS 0 0 \$0 0.00% TOTAL MEANS OF FINANCING \$95,997,999 \$100,539,415 \$4,541,416 4.73% TOTAL POSITIONS 0 0 0 0.00% STATE GENERAL FUND (Direct) \$0 \$0 0.00% STATE GENERAL FUND (Direct) \$0 \$0 \$0 0.00% STATE GENERAL FUND BY: Interagency Transfers 0 0 \$0 0.00% Fees & Self-gen. Revenues 0 0 \$0 0.00% Statutory Dedications 0 0 \$0 0.00% Interim Emergency Board 0 0 \$0 0.00% FEDERAL FUNDS	OTHER APPROPRIATIONS - LEGISLATIVE EXPENSE				
Interagency Transfers 0 5,500,000 \$5,500,000 100.00% Fees & Self-gen. Revenues 23,525,043 23,525,043 \$0 0.00% \$5,500,000 \$0.00% \$5,500,000 \$0.00% \$5,500,000 \$0.00% \$0.	STATE GENERAL FUND (Direct)	\$62,472,956	\$61,242,871	(\$1,230,085)	-1.97%
Fees & Self-gen. Revenues 23,525,043 23,525,043 \$0 0.00% Statutory Dedications 10,000,000 10,271,501 \$271,501 2.72% Interim Emergency Board 0 0 \$0 0.00% FEDERAL FUNDS 0 0 \$0 0.00% TOTAL MEANS OF FINANCING \$95,997,999 \$100,539,415 \$4,541,416 4.73% TOTAL POSITIONS 0 0 0 0.00% 25 0 0 \$0 0.00% STATE GENERAL FUND (Direct) \$0 \$0 \$0 0.00% STATE GENERAL FUND BY: Interagency Transfers 0 0 \$0 0.00% Fees & Self-gen. Revenues 0 0 \$0 0.00% Statutory Dedications 0 0 \$0 0.00% Interim Emergency Board 0 0 \$0 0.00% FEDERAL FUNDS 0 0 \$0 0.00% FEDERAL FUNDS 0 0 \$0 0.00%	STATE GENERAL FUND BY:				
Statutory Dedications 10,000,000 10,271,501 \$271,501 2.72% Interim Emergency Board 0 0 \$0 0.00% FEDERAL FUNDS 0 0 \$0 0.00% TOTAL MEANS OF FINANCING \$95,997,999 \$100,539,415 \$4,541,416 4.73% TOTAL POSITIONS 0 0 0 0.00% 25 OTHER APPROPRIATIONS - SPECIAL ACTS STATE GENERAL FUND (Direct) \$0 \$0 \$0 0.00% STATE GENERAL FUND BY: Interagency Transfers 0 \$0 \$0 0.00% Fees & Self-gen. Revenues 0 0 \$0 0.00% Statutory Dedications 0 0 \$0 0.00% Interim Emergency Board 0 0 \$0 0.00% FEDERAL FUNDS 0 \$0 \$0 0.00% FEDERAL FUNDS 0 \$0 \$0 0.00% FEDERAL FUNDS 0 \$0 \$0 0.00% FEDERAL FUNDS <td>Interagency Transfers</td> <td>0</td> <td>5,500,000</td> <td>\$5,500,000</td> <td>100.00%</td>	Interagency Transfers	0	5,500,000	\$5,500,000	100.00%
Interim Emergency Board 0	Fees & Self-gen. Revenues	23,525,043	23,525,043	\$0	0.00%
FEDERAL FUNDS 0 0 \$0 0.00% TOTAL MEANS OF FINANCING \$95,997,999 \$100,539,415 \$4,541,416 4.73% TOTAL POSITIONS 0 0 0 0.00% 25 OTHER APPROPRIATIONS - SPECIAL ACTS STATE GENERAL FUND (Direct) \$0 \$0 \$0 0.00% STATE GENERAL FUND BY:	Statutory Dedications	10,000,000	10,271,501	\$271,501	2.72%
TOTAL MEANS OF FINANCING TOTAL POSITIONS \$95,997,999 \$100,539,415 \$4,541,416 4.73% 25 OTHER APPROPRIATIONS - SPECIAL ACTS STATE GENERAL FUND (Direct) \$0 \$0 \$0 \$0 0.00% STATE GENERAL FUND BY: Interagency Transfers 0 0 \$0 0.00% Fees & Self-gen. Revenues 0 0 \$0 0.00% Statutory Dedications 0 0 \$0 0.00% Interim Emergency Board 0 0 \$0 0.00% FEDERAL FUNDS 0 0 \$0 0.00% TOTAL MEANS OF FINANCING \$0 \$0 \$0 0.00%	Interim Emergency Board	0	0	\$0	0.00%
TOTAL POSITIONS 0 0 0.00% 25 OTHER APPROPRIATIONS - SPECIAL ACTS STATE GENERAL FUND (Direct) \$0 \$0 \$0 0.00% STATE GENERAL FUND BY: 0 0 \$0 0.00% Interagency Transfers 0 0 \$0 0.00% Fees & Self-gen. Revenues 0 0 \$0 0.00% Statutory Dedications 0 0 \$0 0.00% Interim Emergency Board 0 0 \$0 0.00% FEDERAL FUNDS 0 0 \$0 0.00% TOTAL MEANS OF FINANCING \$0 \$0 \$0 0.00%	FEDERAL FUNDS	0	0	\$0	0.00%
25 OTHER APPROPRIATIONS - SPECIAL ACTS STATE GENERAL FUND (Direct) \$0 \$0 \$0 0.00% STATE GENERAL FUND BY: 0 0 \$0 0.00% Interagency Transfers 0 0 \$0 0.00% Fees & Self-gen. Revenues 0 0 \$0 0.00% Statutory Dedications 0 0 \$0 0.00% Interim Emergency Board 0 0 \$0 0.00% FEDERAL FUNDS 0 0 \$0 0.00% TOTAL MEANS OF FINANCING \$0 \$0 \$0 0.00%	TOTAL MEANS OF FINANCING	\$95,997,999	\$100,539,415	\$4,541,416	4.73%
OTHER APPROPRIATIONS - SPECIAL ACTS STATE GENERAL FUND (Direct) \$0 \$0 \$0 0.00% STATE GENERAL FUND BY: 0 0 \$0 0.00% Interagency Transfers 0 0 \$0 0.00% Fees & Self-gen. Revenues 0 0 \$0 0.00% Statutory Dedications 0 0 \$0 0.00% Interim Emergency Board 0 0 \$0 0.00% FEDERAL FUNDS 0 0 \$0 0.00% TOTAL MEANS OF FINANCING \$0 \$0 \$0 0.00%	TOTAL POSITIONS	0	0	0	0.00%
STATE GENERAL FUND (Direct) \$0 \$0 \$0 0.00% STATE GENERAL FUND BY: <	25				
STATE GENERAL FUND BY: Interagency Transfers 0 0 \$0 0.00% Fees & Self-gen. Revenues 0 0 \$0 0.00% Statutory Dedications 0 0 \$0 0.00% Interim Emergency Board 0 0 \$0 0.00% FEDERAL FUNDS 0 0 \$0 0.00% TOTAL MEANS OF FINANCING \$0 \$0 \$0 0.00%	OTHER APPROPRIATIONS - SPECIAL ACTS				
Interagency Transfers 0 0 \$0 0.00% Fees & Self-gen. Revenues 0 0 \$0 0.00% Statutory Dedications 0 0 \$0 0.00% Interim Emergency Board 0 0 \$0 \$0 0.00% FEDERAL FUNDS 0 0 \$0 \$0 0.00% TOTAL MEANS OF FINANCING \$0 \$0 \$0 0.00%	STATE GENERAL FUND (Direct)	\$0	\$0	\$0	0.00%
Fees & Self-gen. Revenues 0 0 \$0 0.00% Statutory Dedications 0 0 \$0 0.00% Interim Emergency Board 0 0 \$0 0.00% FEDERAL FUNDS 0 0 \$0 \$0 0.00% TOTAL MEANS OF FINANCING \$0 \$0 \$0 \$0 0.00%	STATE GENERAL FUND BY:				
Statutory Dedications 0 0 \$0 0.00% Interim Emergency Board 0 0 \$0 0.00% FEDERAL FUNDS 0 0 \$0 0.00% TOTAL MEANS OF FINANCING \$0 \$0 \$0 0.00%	Interagency Transfers	0	0	\$0	0.00%
Interim Emergency Board 0 0 \$0 0.00% FEDERAL FUNDS 0 0 \$0 0.00% TOTAL MEANS OF FINANCING \$0 \$0 \$0 0.00%	Fees & Self-gen. Revenues	0	0	\$0	0.00%
Interim Emergency Board 0 0 \$0 0.00% FEDERAL FUNDS 0 0 \$0 \$0 0.00% TOTAL MEANS OF FINANCING \$0 \$0 \$0 \$0 0.00%	<u> </u>	0	0	\$0	0.00%
FEDERAL FUNDS 0 0 \$0 0.00% TOTAL MEANS OF FINANCING \$0 \$0 \$0 0.00%		0	0	\$0	0.00%
TOTAL MEANS OF FINANCING \$0 \$0 \$0 0.00%		0	0		
		\$0	\$0		
	TOTAL POSITIONS				0.00%

	EOBBASE Freeze	Appropriated	Appropriated Over/(Under)	Percentage Over/(Under)
	12/1/2019	FY 2020-2021	EOB	EOB
26				
OTHER APPROPRIATIONS - CAPITAL OUTLAY				
STATE GENERAL FUND (Direct)	\$0	\$0	\$0	0.00%
STATE GENERAL FUND BY:				
Interagency Transfers	58,128,530	93,836,000	\$35,707,470	61.43%
Fees & Self-gen. Revenues	148,335,700	97,485,000	(\$50,850,700)	-34.28%
Statutory Dedications	1,221,082,790	1,517,049,217	\$295,966,427	24.24%
Interim Emergency Board	0	0	\$0	0.00%
FEDERAL FUNDS	118,603,040	387,978,040	\$269,375,000	227.12%
TOTAL MEANS OF FINANCING	\$1,546,150,060	\$2,096,348,257	\$550,198,197	35.59%
TOTAL POSITIONS	0	0	0	0.00%
00				
STATE OF LOUISIANA				
STATE GENERAL FUND (Direct)	\$9,812,241,744	\$9,232,761,665	(\$579,480,079)	-5.91%
STATE GENERAL FUND BY:				
Interagency Transfers	1,647,117,535	2,388,638,682	\$741,521,147	45.02%
Fees & Self-gen. Revenues	4,663,622,489	4,829,140,155	\$165,517,666	3.55%
Statutory Dedications	4,590,540,611	5,781,387,405	\$1,190,846,794	25.94%
Interim Emergency Board	0	0	\$0	0.00%
FEDERAL FUNDS	14,474,917,565	17,908,460,414	\$3,433,542,849	23.72%
TOTAL MEANS OF FINANCING	\$35,188,439,944	\$40,140,388,321	\$4,951,948,377	14.07%
TOTAL POSITIONS	36,817	37,244	427	1.16%

The amounts identified below are Inclusive of Contingencies and Exclusive of Double Counts

TOTAL MEANS OF FINANCING INCLUDING CONTINCEN	ICIES			
TOTAL MEANS OF FINANCING - INCLUDING CONTINGEN General Fund Contingency	**************************************	\$0	\$0	0.00%
Total General Fund with Contingency	\$9,812,241,744	\$9,232,761,665	(\$579,480,079)	-5.91%
Total General Fund with Contingency	Ψ3,012,241,744	ψθ,232,701,003	(\$373,400,073)	-3.9170
Interagency Transfers	\$0	\$0	\$0	0.00%
Total Interagency Transfers with Contingency	\$1,647,117,535	\$2,388,638,682	\$741,521,147	45.02%
Fees & Self-gen. Contingency	\$0	\$0	\$0	0.00%
Total Fees & Self-gen. with Contingency	\$4,663,622,489	\$4,829,140,155	\$165,517,666	3.55%
Statutory Dedications Contingency	\$0	\$6,897,630	\$6,897,630	100.00%
Total Statutory Dedications with Contingency	\$4,590,540,611	\$5,788,285,035	\$1,197,744,424	26.09%
I.E.B. Contingency	\$0	\$0	\$0	0.00%
Total I.E.B. Contingency	\$0	\$0	\$0	0.00%
Federal Fund Contingency	\$0	\$0	\$0	0.00%
Total Federal Fund with Contingency	\$14,474,917,565	\$17,908,460,414	\$3,433,542,849	23.72%
Total Contingencies	\$0	\$6,897,630	\$6,897,630	100.00%
Grand Total with Contingencies	\$35,188,439,944	\$40,147,285,951	\$4,958,846,007	14.09%

	IOTAL			
	EOBBASE Freeze 12/1/2019	Appropriated FY 2020-2021	Appropriated Over/(Under) EOB	Percentage Over/(Under) EOB
NOTE:				
1) DOUBLE COUNTED STATE EXPENDITURES ARE AS FO	LLOWS:			
ANCILLARY:				
Fees & Self-gen. Revenues LEGISLATIVE APPROPRIATIONS:	\$1,603,930,379	\$1,628,164,955	\$24,234,576	1.51%
Enterprise Fund	350,000	350,000	\$0	0.00%
Legislative Auditor Fees	15,035,513	15,215,559	\$180,046	1.20%
GENERAL APPROPRIATIONS BILL:				
Indigent Parent Representation Program Fund (01-103)	862,828	0	(\$862,828)	-100.00%
Indigent Parent Representation Program Fund (01-116)	979,680	0	(\$979,680)	-100.00%
Louisiana Public Defender Fund (01-116)	38,161,840	38,802,018	\$640,178	1.68%
DNA Testing Post-Conviction Relief for			_	
Indigents Fund (01-116)	50,000	50,000	\$0	0.00%
Innocence Compensation Fund (01-129)	865,179	590,000	(\$275,179)	-31.81%
State Emergency Response Fund (01-107)	100,000	0	(\$100,000)	-100.00%
State Emergency Response Fund (01-111)	1,000,000	0	(\$1,000,000)	-100.00%
Volunteer Firefighters Tuition	050.000	0	(\$ 050,000)	400.000/
Reimbursement Fund (08-422)	250,000	0	(\$250,000)	-100.00%
INTERAGENCY TRANSFERS	\$1,647,117,535	\$2,388,638,682	\$741,521,147	45.02%
TOTAL DOUBLE COUNTS	\$3,308,702,954	\$4,071,811,214	\$763,108,260	23.06%
THE STATE FUNDS SECTION BELOW REFLECTS TOTAL B	UDGETED AND AVOIDS I	DOUBLE COUNTING OF	EXPENDITURES.	
STATE FUNDS STATE GENERAL FUND (Direct)	\$9,812,241,744	\$9,232,761,665	(\$579,480,079)	-5.91%
Fees & Self-gen. Revenues	3,044,306,597	3,185,409,641	\$141,103,044	4.63%
Statutory Dedications	4,548,271,084	5,748,843,017	\$1,200,571,933	26.40%
· · · · · · · · · · · · · · · · · · ·	\$17,404,819,425	\$18,167,014,323	\$762,194,898	4.38%
TOTAL STATE FUNDS	Ψ17,404,010,420	Ψ10,107,011,020	+ - , - ,	
TOTAL STATE FUNDS FEDERAL FUNDS	\$14,474,917,565	\$17,908,460,414	\$3,433,542,849	23.72%