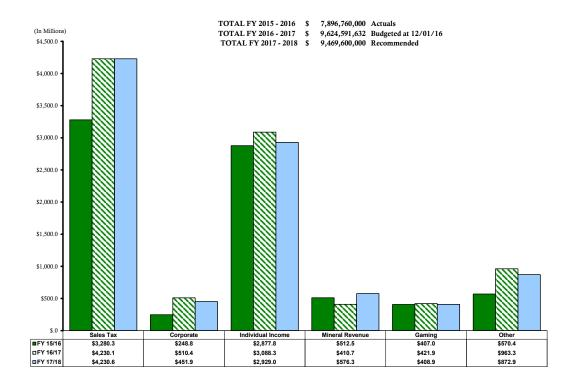
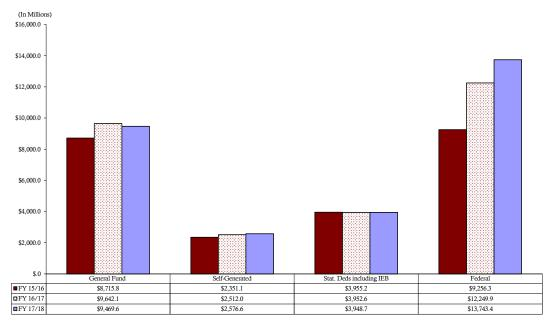
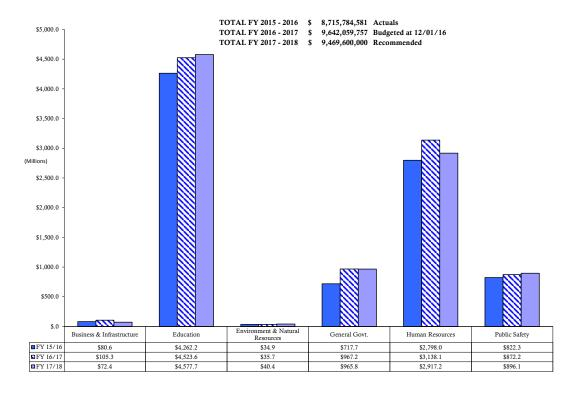
## State General Fund Revenue



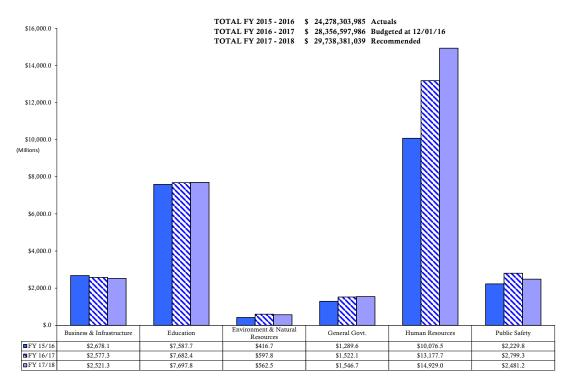
## Total Means of Financing (Excluding Double Counts)

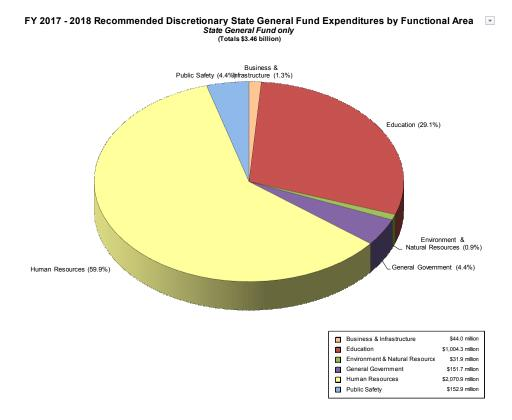


## State General Fund Expenditures (Excluding Double Counts)



## Total Expenditures (Excluding Double Counts)





Business & Infrastructure (0.5%)

Public Safety (12.4%)

Human Resources (14.1%)

Education (59.4%)

Environment & Natural Resources (0.1%)

\$28.4 million

\$8.5 million

\$814.2 million

\$846.3 million

\$743.1 million

\$3,573.4 million

■ Business & Infrastructure

General Government

Human Resources

Public Safety

■ Environment & Natural Resource

Education

FY 2017 - 2018 Non-Discretionary Expenditures by Category State General Fund only (Totals \$6.01 billion)

